WOODSON COUNTY FAIR

A
TRADITION
OF
EXCELLENCE!

July 15-19, 2023

Woodson County Fairgrounds
YATES CENTER, KS



Our companies were founded more than 80 years ago to serve the needs of farmers and ranchers. Today we're the #1 ag insurer, delivering Smarter Insurance for Agriculture.® Call me today to see how I can help protect your operation, family and future.



Sharla Miller

Now serving you at two locations 208 S. Washington Ave. I Iola 620.380.0009

109 N. State St. | Yates Center 620.625.2871

sharlakmiller.fbfsagents.com



It's your future. Let's protect it."

#1 ag insurer footnote to the disclosure - No. 1 ag insurer across our 8-state territory; 2020 SNL P&C Group - Farm Bureau Property & Casualty Insurance Company and Western Agricultural Insurance Company direct written premium. Farm Bureau Property & Casualty Insurance Company, * Western Agricultural Insurance Company, * Farm Bureau Life Insurance Company*/West Des Moines, IA. *Company providers of Farm Bureau Financial Services. PR-S-A (5-21)

Table Of Contents

2023 Woodson County Fair Schedule	∠
2023 Awards	5-6
General Rules	
Beef Cattle, Sheep, Goats, Swine, Horses	8
Poultry	
Rabbits, Field Crops	
Vegetables and Fruits	
Woodworking, Welding and Shop Articles	10
FAMILY & CONSUMER SCIENCES - Open Class Departments	
Needlework, Clothing and Miscellaneous, Quilts	
Fine Arts	
Baked Products	
Canned Products	
Floriculture	13-14
Hand Crafted Arts, Handiwork	
4-H/FFA YOUTH PROGRAM 2023	
EXHIBIT WATCH AT THE FAIR	
BUILDING SET UP FOR FAIR AND CLEAN UP AFTER FAIR	
Junior Division	
Beef Cattle	
Bucket Calf	
Dairy Cattle, Sheep, Meat Goats, Dairy Goats	
Swine	
Horses	20
Livestock Showmanship Contest (Round Robin)	
Dogs	
Poultry	
Rabbits	
Field Crops	
Fruits and Vegetables	
Forestry	
4-H STEM - Ag Mechanics, Architectural Block Construction	23
4-H STEM - Robotics	23-24
4-H STEM - Rocketry, Astronomy, Computers	24
4-H STEM - Unmanned Aerial Systems	24-25
4-H STEM Posters, Notebooks, and Display Boards	
Energy Management	25
Small Engines	25-26
Woodworking	26
Entomology	26-28
Geology, Shooting Sports	28
FAMILY AND CONSUMER SCIENCES	
Food Preservation	
Foods & Nutrition	29-30
Clothing Construction	30-3
Style Review, Home Environment	31
Records of 4-H Officers & Projects	31-32
Reading, Visual Arts	
Photography	32-33
2023 Woodson County Fair Association and Elected Directors	
Fair Parade	34
Our Thanks to Last Vear's 1-H Sale Supporters!	3/

2023 Woodson County Fair Schedule

Trophies for all events/shows will be given at the end of that particular segment of the fair

Wednesday, July 12	Monday, July 17 Continued
6:30 p.m Livestock exhibitors meeting	11 a.m2 p.m Silent auction for
in 4-H Building	purple ribbon 4-H Foods
7 p.m	11:30 a.m Conference Judging Rocketry
Thursday, July 13	12 p.mConference Judging 4-H Photography
8:30 a.m	12 p.mCrops and Garden judging
at New York Valley Church	1 p.m Conference Judging Woodworking
Friday, July 14	1 p.mConference Judging 4-H Arts & Crafts
8:30 a.m Open Class Set-up	6:15 p.m
Saturday, July 15	6:30 p.m
9 a.m	Sponsored by PSI Insurance 6:30 p.m
6 p.m Parade around courthouse square	Beef Show immediately after bucket calf show
and end up at Town Hall	9 p.m
6:45 p.m Public Style Revue at Town Hall	Tuesday, July 18
7:15-7:45 p.m Entry Pedal Pull	7 a.m Steers not in premium sale
in the show arena at fairgrounds	released to be processed
8 p.m Kids Pedal Pull in the Show Arena	8:30 a.mSheep Show followed by Goat Show
Sponsored by PSI Insurance	9 a.m
Sunday, July 16	6 a.m10 p.mFuntastic Party Rentals - Free
7-10 a.mWeigh and enter all livestock	10 a.m12 p.m Horticulture, Photography,
1-2 p.m	and FCS Judging
entering all livestock	6 p.mRound Robin Showmanship Finals
1 p.m	7:30 p.mNon-livestock trophies in Show Arena
be on the fairgrounds	After trophies
2-3 p.m Enter all poultry and rabbits	Barnyard Olympics in show arena
3-6 p.m Enter 4-H exhibits	and 4-H Corn Hole Tournament 9 p.m. Bressner Hall and 4-H Buildings close
(not flowers, crops, garden or foods)	Wednesday, July 19
6-8 p.m The Amazing Christopher,	7 a.m
Balloon Sculptures	premium sale are released
6:30 p.mOpen Class Swine Judging	11 a.m
followed by 4-H Swine	11 a.m1 p.m Open Class Check-out and
Monday, July 17	Premium payments in basement of 4-H Building
7 a.m Hogs not in premium sale are	11 a.m12 p.m 4-H Exhibits check-out
released to be processed	12:30 p.m Set up 4-H Building and
7 a.mBuildings open	Show Arena for buyers meal and sale
Enter Open Class exhibits and	5:30 - 6:45 p.m Meal for buyers and
4-H flowers, crops, and garden 8:30 a.m	4-H exhibitors in 4-H Building
8:30 a.m Judging Rabbits and Poultry	Provided and served by Home Savings Bank
9 a.m Conference Judging 4-H Foods	6:30 p.m Livestock trophies presented in
10 a.m	Show Arena (Beef, Sheep, Swine, and Goats) 7 p.m
10 a.m Judging Open Class exhibits	Thursday, July 20
Basement will be off limits during judging	5:30 p.m
Open class food sale immediately	6:30 p.m Still Water Edge Retreat
after judging in the 4-H Building basement	0.00 p.iii
10 a.m4-H Food Sale	

(Community Building immediately after judging)

2023 Awards

A very special "Thank You" goes to these individuals and businesses for sponsoring these awards

and businesses for sponsoring these awards		
Belt Buckle for Grand Champion Steer		
Belt Buckle for Reserve Champion Steer	In Memory of Bud & Dorothy Driskell	
Belt Buckle for Reserve Champion Steer		
D # D # 1 (O	In Memory of Bud & Dorothy Driskell	
Belt Buckle for Grand Champion Beef Carcass		
Belt Buckle for Reserve Grand Champion Beef Carcass		
Champion English Bred Steer	Philip Collins	
Champion Crossbred Steer		
Reserve Champion Bucket Calf		
Grand Champion Beef Female		
Grand Champion Dairy	leremy & Regan Jacobs family	
Belt Buckle for Grand Champion Lamb	Jerry & Maryanne Sedlacek	
Belt Buckle for Reserve Champion Lamb		
Grand Champion Ewe		
Belt Buckle for Grand Belt Buckle for Grand Champion Meat (
Belt Buckle for Reserve Champion Meat Goat		
Belt Buckle for Grand Champion Pig	Patty & Ron Stockebrand.	
	In Memory of Duane & Janie Weston	
Belt Buckle for Reserve Champion Pig	Crow Moddie Chevrolet, Burlington	
Grand Champion Breeding Gilt		
Belt Buckle for Grand Champion Showman Round Robin		
	In Memory of Buddy Beecher	
Belt Buckle for Reserve Champion Showman Round Robin		
Champion Beef Rate of Gain	Livestock Forage Services	
Champion Sheep Rate of Gain	.Woodson County Sheep Auction, Inc.	
Champion Swine Rate of Gain	Casey Diver	
Champion Goat Rate of Gain		
Champion Senior Beef Showmanship		
Champion Junior Beef Showmanship		
Champion Pee-Wee Beef Showmanship		
Champion Junior Dairy Cow Showmanship		
Champion Pee-Wee Dairy Cow Showmanship	Pringle Ranch	
Champion Senior Sheep Showmanship	Pigua State Bank	
Champion Junior Sheep Showmanship		
Champion Pee-Wee Sheep Showmanship		
Champion Meat Goats Senior Showmanship	Woodson County Sheep Auction	
Champion Meat Goats Junior Showmanship		
Champion Meat Goats Pee-Wee Showmanship		
Champion Senior Swine Showmanship		
Champion Junior Swine Showmanship		
Champion Pee-Wee Swine Showmanship		
Champion Gelding		
Top Barrel Racer		
Top Senior Horse Showmanship		
Top Junior Horse Showmanship		
Top Pee-Wee Horse Showmanship		
Junior Champion Dog Obedience		
Senior Champion Dog Showmanship		
Junior Champion Dog Showmanship		
Grand Champion Rabbit		
Champion Rabbit Meat Pen		
Champion Senior Rabbit Showmanship	Micro-Lite. LLC	

2023 Awards Continued

2025 Awards Com	illueu
Champion Junior Rabbit Showmanship	Micro-Lite, LLC
Grand Champion Poultry	
Champion Poultry Meat Pen	Morrison Construction
Champion Senior Poultry Showmanship	Joe and Karen Grisier
Champion Junior Poultry Showmanship	
Champion Entomology	
Champion Flowers	
Champion Garden Exhibit	
Champion Reporter's Book	The Yates Center NEWS
Champion Photography	
Reserve Champion Photography	.In Memory of Floyd & Betty Patterson
Champion Reading	
Champion STEM - Rocketry	
Champion STEM - Robotics	
Champion STEM - Ag Mechanics	
Champion STEM - Architectural Block Construction	
Champion Woodworking	
Senior Champion Visual Arts	
Intermediate Champion Visual Arts	
Junior Champion Visual Arts	
Medals - Reserve Champion Visual Arts, Jr., Int., Sr	
Champion Fiber Arts	
Grand Champion Clothing Construction	
Reserve Grand Champion Clothing Construction	
Grand Champion Style Revue Construction	
Reserve Grand Champion Style Revue Construction	
Medals - Champion Clothing, Girls 7-13, Girls 14+, Boys 7-13	Bovs 14+
Grand Champion Foods	
Reserve Grand Champion Foods	
Medals - Foods Champion Jr., Int., Sr.	
KIDS PEDAL TRACTOR P	PULL
All ages	Loren Korte/PSI Insurance
OPEN CLASS AWARD	S
Grand Champion Rabbit	Seven "K" Company, El Dorado
Champion Market Pig	Ron and Patty Stockebrand,
	In Memory of Duane & Janie Weston
Best Field Crop	
Best of Horticulture	
Best Floriculture, Junior	
Best of Floriculture, Senior	
Best Baked Product, Junior	
Best Baked Product, Senior	
Best Canned Product	
Best Painting or Drawing, Senior	
Best Handcrafted Art, Junior	
Best Photography, Senior	dson County Farm Bureau Association
Best Photography, Junior	TS Construction
CASH AND MISC. AWAR	
Best Painting or Drawing, Junior	
Best Needlework	
Best Hand crafted	
Top Quilt or Rug	
Champion Boys Buymanship	
	Iom Hippard and Ben O'Hare
Champion Girl's Buymanship	
Champion Girl's Buymanship	
Best Clothing, Senior	

General Rules

The Woodson County Fair Association reserves the final and absolute right to interpret all rules and regulations, arbitrarily settle and determine all matters, questions and differences in regard to, or arising out of, or connected with the Woodson County Fair, and the right to amend or add to these rules as it determines is necessary. An exhibitor who violates any of these rules will forfeit all privileges and premiums and will be subject to such penalty as the Executive Committee may order.

Any grievance must be filed within 1 hour after the incident in question to either the Fair Board president or vice-president.

See "Special Rules for Youth Division" at the beginning of that section of the fair book for rules specific to 4-H and FFA exhibits and eligibility.

- 1. In no event shall the Woodson County Fair Association or its officers, directors or members be held responsible for any loss or damage to the property or person of exhibitor or other persons on the fairgrounds whether said loss or damage shall arise from accidents or any cause whatsoever.
- 2. All 4-H exhibits will be checked out Wednesday from 11 a.m. 1 p.m. Members will also be expected to help with the buyers' supper and Premium Sale setup.
- 3. All Open Class non-livestock exhibits must be checked out Wednesday afternoon from 11 a.m.- 1 p.m. Neither the Fair Association nor the superintendents will be responsible for exhibits that are left after check-out time is over.
- 4. The Woodson County Fair Association reserves the right to accept or reject any or all entries or exhibitors.
- 5. All entries must be in place by 10 a.m. Monday, except contradictory to special classes. Booths may be set up on Sunday.
- 6. All exhibits must be in order and open to the public by 9 a.m. and remain so until 9 p.m. each day. THE FAIR ASSOCIATION RESERVES THE RIGHT TO WITHHOLD PRE-MIUMS FROM PERSONS VIOLATING THIS RULE.
- 7. In classes where there is only one exhibitor, the judges reserve the right to place the entry as they see fit in regard to placing.
- 8. Open Class premiums will be paid on Wednesday afternoon from 11 a.m. to 1 p.m. in the 4-H Building basement. Premiums not picked up will be returned to the Fair Association.
- 9. No 4-H premium will be paid until the 4-H record book is turned in to the Extension Office. No FFA premium will be paid until the proficiency record is turned in to the FFA Advisor.
 - 10. All exhibits must be bona fide property of the exhibitor.
 - 11. Note special rules in each respective division.
 - 12. Entries in the 4-H and Open Class Divisions are not interchangeable.
- 13. Open Class divisions are limited to one entry per class per exhibitor. Entries are limited to Woodson County and adjoining counties residents. All Open Class entries will receive a ribbon.
- 14. Exhibitors or their parents are not to confront the judges. The judging areas of the 4-H Building will be closed during judging, open only to the judges and superintendents.
 - 15. Shavings will be provided for the livestock building.
- 16. No alcoholic beverages on the Fairgrounds. Violators of this rule will be asked to leave the Fairgrounds.
- 17. All Open Class trophies will be given out when the Open Class exhibits check out on Wednesday.
 - 18. All dogs must be on a leash at all times.
 - 19. There will be no overnight stays at the fair. The fairgrounds close at midnight.
 - 20. Division superintendents and assistants are subject to change without notice.
- 21. ALL livestock exhibitors (4-H, FFA, Open Class) will be required to wear a white shirt and blue jeans while showing their animal(s).

DIVISION A Beef Cattle

Superintendents: Nick Barney, Garrett Eggers, Michael Old Assistant: Cody Wille, Announcer: Becky Farha Premiums: 1st - \$5.

2nd - \$3, 3rd - \$1

Rules: General rules apply. All Bulls will be double tied. Breeds will show separately and will be determined at entry time. Each exhibitor is limited to one fan per two animals. All fans must have factory guards on them - NO EXCEPTIONS! All fans must be hung from wooden rafters.

CLASS 1 Heifer Calves (under 9 months)

CLASS 2 Senior Calves (9 - 12 months)

CLASS 3 Summer Yearlings (12 - 16 months)

CLASS 4 Junior Yearling Heifers (16 - 20 months)

CLASS 5 2-Year-Olds (20 - 24 months)

CLASS 6 Cows

CLASS 7 Champion Female by Breeds

CLASS 8 Open Class Market Steer (all breeds)

CLASS 9 Bucket Calves

DIVISION B Sheep

Superintendents: Steve Morrison, Pat Collins, John Pringle, Michael Morrison Assistant: Sadye Coltrane, Announcer: Aidan Yoho Premiums: 1st - \$3,

2nd - \$2, 3rd - \$1

Rules: General rules apply. Breeds should be stated at time of entry.

CLASS 1 Ewe Lambs CLASS 2 Yearling and older CLASS 3 Champion Ewe, by breeds

CLASS 4 Ram, all ages CLASS 5 Market Lamb

DIVISION C Goats

Superintendents: Pat Collins, Steve Morrison, John Pringle, Michael Morrison Assistant: Sadye Coltrane, Announcer: Aidan Yoho Premiums: 1st - \$3, 2nd - \$2. 3rd - \$1

Rules: General rules apply.

CLASS 1 Goats (under of months)

CLASS 2 Goats (over

6

months)

CLASS 3 Market Goats DIVISION D

Swine

Superintendents: Jay Weseloh, Philip Collins, Casey Diver, John Weseloh

> Assistant: Tayla Baker, Announcer: Cindy Baker Premiums: 1st - \$3, 2nd - \$2, 3rd - \$1

Rules: General rules apply. CLASS 1 Gilts

CLASS 2 Market Pigs

DIVISION E

Horses

Superintendents: Tasha Steele, Casey Diver Premiums: 1st - \$3, 2nd - \$2, 3rd - \$1

Special Rule: Proof of negative Coggins test taken within the past 12 months is required for all horses.

Open Class judging starts immediately after 4-H Halter Show.

CLASS 1 Weanling Filly CLASS 2 Yearling Fillies CLASS 3 2-Year-Old Fillies

CLASS 4 3-Year-Old and older Fillies

Champion Mare (1st place from above classes)

CLASS 5 Weanling Colt CLASS 6 Yearling Colt

CLASS 7 2-Year-Old Colts
CLASS 8 3-Year-Old and over

Studs

CLASS 9 Yearling Gelding
CLASS 10 Two-Year-

Old

Gelding

CLASS 11 Three-Year-Old and older Geldings
Champion Gelding (1st place

cnampion Geiding (1st place from above classes)

CLASS 12 Pony Class (56" and under)

DIVISION F Poultry

Page 8

Superintendent: Cindy Baker Assistants: Tayla Baker, Hannah Sterling

Premiums: 1st - \$1, 2nd - 75¢, 3rd - 50¢

Rules: General rules apply.

1. Breeds should be stated at time of pre-entry.

- 2. The Comparison system of judging as outlined in the Standard of Perfection will be used in placing the award.
- 3. APA rules will govern in the matter of protests.
- 4. The same birds cannot compete in both single and trio classes, except birds in the first place trios may compete for champion awards.
- 5. Birds not tested for Avian Influenza and Pullorum prior to the fair will not be allowed to enter.
- Birds may not be removed from the exhibit building without permission of the superintendent in charge.
- 7. Eggs laid during the fair will be gathered and will be the property of the fair.
- 8. Exhibitors are responsible for feeding and watering their birds.
- 9. Cages will be reserved for entries. Entries should be received by the Extension Office or Superintendent by July 1st.
- 10. Entries in the classes below will be accepted in all standard breeds.

Standard Large Breeds

CLASS 1 Cock

CLASS 2 Hen

CLASS 3 Cockerel

CLASS 4 Pullet

CLASS 5 Old Trio - 1 cock and

2 hens, one breed

CLASS 6 Young Trio - 1 cockerel and 2 pullets, one breed

CLASS 7 Broilers - 2½ to 3 pounds meat

CLASS 8 Capons - meat breed

Bantams

CLASS 11 Cock

CLASS 12 Hen

CLASS 13 Cockerel

CLASS 14 Pullet

CLASS 15 Old Trio - 1 cock and 2 hens, one breed

CLASS 16 Young Trio - 1 cockerel and 2 pullets, one breed

Turkeys

CLASS 20 All breeds, One (1) bird, either sex

Ducks

CLASS 21 All breeds, One (1) bird, either sex

Geese

CLASS 22 All breeds, One (1) bird, either sex

Guinea Fowl

CLASS 23 All breeds, One (1) bird, either sex

Peafowl

CLASS 24 All breeds, One (1) bird, either sex

Pigeons

CLASS 25 Old Cock

CLASS 26 Old Hen

CLASS 27 Young Cock

CLASS 28 Young Hen

Creative Class

CLASS 30 For display only, not judging, must furnish own cage **CLASS 40** Eggs - one dozen

DIVISION G Rabbits

Superintendent: Cindy Baker Assistants: Tayla Baker, Hannah Sterling Premiums: 1st - \$1, 2nd - 75¢. 3rd - 50¢

Rules: Entries in the classes listed will be accepted in all

1. Breeds should be stated at the time of pre-entry.

standard breeds of rabbits

- Entries should be received by the Extension Office or Fair superintendent before July 1. Cages will be reserved for entries.
- 3. Exhibitors are responsible for feeding and watering their rabbits and providing their feeders and waterers, which should be marked for identification.

CLASS 1 Junior Doe - under 6 months of age

CLASS 2 Intermediate Doe - 6 to 8 months of age

CLASS 3 Senior Doe - months of age and over

CLASS 4 Junior Buck - Under 6 months of age

CLASS 5 Intermediate Buck - 6 to 8 months of age

CLASS 6 Senior Buck - 8 months of age and over

CLASS 7 Meat Pen - Three (3) rabbits, all one breed, and maximum weight of 5 pounds each.

DIVISION H Field Crops

Exhibited in the Bressner Building

Superintendent: Casey Diver Assistants: Cody Wille,

Judah Stockebrand Premiums: Premiums: 1st - \$1, 2nd - 75¢, 3rd - 50¢

CLASS 1 10 ears Corn, yellow Hybrid

CLASS 2 10 ears Corn, any variety

CLASS 3 1 gallon Wheat, any variety, in glass jar

CLASS 4 1 gallon Oats, any variety, in glass jar

CLASS 5 1 gallon winter Barley, any variety, in glass jar CLASS 6 4 Stalks Soybeans CLASS 7 10 heads Grain Sorghum, standard variety CLASS 8 10 heads Grain

Sorghum, Hybrid

CLASS 9 10 stalks Forage
Sorghum, standard variety

CLASS 10 10 stalks Forage Sorghum, Hybrid

CLASS 11 Best stalk of Corn, roots washed

CLASS 12 1 gallon Alfalfa seed, in glass jar

CLASS 13 1 gallon Sweet Clover seed, in glass jar

CLASS 14 1 gallon Brome Grass seed, in glass jar

CLASS 15 Alfalfa Hay, 1 bale flake

CLASS 16 Prairie Hay, 1 bale flake

CLASS 17 Honey (one pint strained)

CLASS 18 Honey (one pint comb)

CLASS 19 Pumpkin (one pie) CLASS 20 Pumpkin (field)

CLASS 21 Sunflower, Russian Mammoth

CLASS 22 Popcorn CLASS 23 Miscellaneous

DIVISION I

Vegetables and Fruits

Exhibited in the Bressner Building

Superintendent: Casey Diver Assistants: Cody Wille, Lauren Schultz

Premiums: 1st - \$1, 2nd - 75ϕ , 3rd - 50ϕ Score card for Potatoes.

Cabbage, Root Crops, etc.: Condition - Freedom of dirt, disease, and blemishes, edible maturity 25%

Quality - Crispness, flavor, and firmness 20%

Trueness to Type 20%

Uniformity - Size, color, and shape 20%

Size - Should conform to market demands 15%

CLASS 1 Irish Potatoes, plate of 5

CLASS 2 Red Potatoes, plate of 5

CLASS 3 Sweet Potatoes, plate of 5

CLASS 4 Red Onions, plate of 5

CLASS 5 Yellow Onions, plate of 5

CLASS 6 White Onions, plate of 5

CLASS 7 Tomatoes, plate of 5 **CLASS 8** Ketchup Tomatoes, plate of 5

CLASS 9 Cherry Tomatoes, plate of 5

CLASS 10 Largest Tomato CLASS 11 Beets, plate of 5

CLASS 12 Carrots, plate of 5

CLASS 13 Cabbage, one head **CLASS 14** Cucumbers, plate of 5

CLASS 15 Parsnips, plate of 5 CLASS 16 Eggplant, plate of 2 CLASS 17 Hot Peppers, plate of 5

CLASS 18 Sweet Peppers, plate of 5

CLASS 19 Sweet Corn, plate of

CLASS 20 Okra, plate of 6 CLASS 21 Green Beans, plate of 12

CLASS 22 Lima Beans, plate of 12

CLASS 23 Gourds

CLASS 24 Summer Squash

CLASS 25 Winter Squash CLASS 26 Largest Squash CLASS 27 Most Unusual Squash

CLASS 28 Exhibit of 5 Fresh Vegetables

CLASS 29 Other Vegetables **CLASS 30** Cantaloupe **CLASS 31** Watermelon

CLASS 32 Red Delicious Apples, plate of 5

CLASS 33 Winesap Apples, plate of 5

Variety CLASS 34 Other Apples, plate of 5

CLASS 35 Peaches, State Variety, plate of 5

CLASS 36 Pears, State Variety, plate of 5

CLASS 37 Plums. State Variety, plate of 5

CLASS 38 Grapes, State Variety, plate of

CLASS 39 Other Fruits CLASS 40 Misc.

DIVISION J Woodworking

Exhibited in the 4-H Community Building Superintendent: Chuck Sievers Assistant: Jesse Stockebrand Premiums: 1st - \$1. 2nd - 75¢. 3rd - 50¢

CLASS 1 Article for Farm/Shop Use

CLASS 2 Lawn Furniture **CLASS 3** Household Furniture CLASS 4 Refinished Wood Article

CLASS 5 Miscellaneous **DIVISION K**

Welding & Shop Articles

Exhibited in the 4-H Community Building

Superintendent: Chuck Sievers Premiums: 1st - \$1, 2nd - 75¢, 3rd - 50¢

Rules: Articles exhibited need not be a fresh paint job.

CLASS 1 Articles - cost less than \$15

CLASS 2 Articles - cost \$15 -\$30

CLASS 3 Articles - cost \$30 -\$50

CLASS 4 Articles - cost over

\$50

FAMILY & CONSUMER\SCIENCES Open Class Departments

Chairs: Teena Lutz, Carolyn Steinforth, Leinie Evans, Kay Jean Brown Premiums: Blue - \$1, Red -75¢, White -50¢.

General Rules:

1. All exhibits must be work of exhibitor, except heirlooms.

Articles in Family Consumer Sciences Department may be entered in only one class.

Miscellaneous Class until three or more like articles, then a new Class will be made.

4. All entries must be made since the previous fair.

5. All Open Class Family & Consumer Sciences divisions will have a Junior Division (15 vears and vounger).

6. Once exhibits are in place. they are to be left alone.

DEPARTMENT AA Needlework

Superintendents: Cindy Raaf, Caitlin Ralstin, Bev Mentzer

Knitting

CLASS 1 Shawl. Stole. or Shrua

CLASS 2 Sweater

CLASS 3 Afghan

CLASS 4 Article for Baby

CLASS 5 Vest CLASS 6 Doily

CLASS 7 Throw Pillow

CLASS 8 Fashion Accessory

CLASS 9 Stuffed Toy

CLASS 10 Other Knitted Article

Crocheting

CLASS 15 Shawl, Stole, or Shrua

CLASS 16 Sweater

CLASS 17 Afghan

CLASS 18 Article for Baby

CLASS 19 Vest

CLASS 20 Throw Pillow

CLASS 21 Doily

CLASS 22 Centerpiece, under 14 inches

CLASS 23 Centerpiece. 14 inches or over

CLASS 24 Fashion Accessory **CLASS 25** Article with Crochet Trim

CLASS 26 Hot Pad **CLASS 27** Tablecloth

CLASS 28 Bedspread CLASS 29 Best Heirloom Bedspread, displayed but not

judged **CLASS 30** Stuffed Toy

CLASS 31 Other Crochet Article

Tatting

CLASS 35 Edging **CLASS 36** Doily

CLASS 37 Collar

CLASS 38 Holiday Ornament **CLASS 39** Other Tatted Article

Embroidery CLASS 45 Pillowcases

CLASS 46 Dresser Scarf or Set CLASS 47 Tea Towels: 3 - 7 as one exhibit

CLASS 48 Hand Towels

CLASS 49 Huck Weaving CLASS 50 Luncheon Cloth

CLASS 51 Cutwork Article

CLASS 52 Machine Embroidery

CLASS 53 Machine Applique **CLASS 54** Throw Pillow

CLASS 55 Candle wicking

CLASS 56 Other Embroidered Article

Cross-Stitch

CLASS 60 Counted. Framed Article less than 8"x10"

CLASS 61 Counted, Framed Article up to 11"x14"

CLASS 62 Counted, Framed Article 11"x14" or larger

CLASS 63 Stamped, Framed Article less than 8"x10"

CLASS 64 Stamped, Framed Article 8"x10"

CLASS 65 Unframed Article, Counted

CLASS 66 Unframed Article, Stamped

CLASS 67 Waste Canvas (No Clothing)

CLASS 68 Other Crossstitched Article

Decorated Shirts or Sweatshirts **CLASS 70** Painted

CLASS 71 Appliqued CLASS 72 Cross-Stitch CLASS 73 Other Decorated Shirt

Miscellaneous

CLASS 75 Plastic Canvas CLASS 76 Latch Hook CLASS 77 Needlepoint, Quick Point

CLASS 78 Stuffed Tov **CLASS 79** Stuffed Pillow

CLASS 80 Woven Article CLASS 81 Textile Painted

Article (No Garments) **CLASS 82** Dressed Doll

CLASS 83 Household Accessory (Not Crocheted. Knitted, or Tatted)

CLASS 84 Heirloom: Displayed, but not judged **CLASS 85** Novelty

CLASS 86 Other

DEPARTMENT BB

Clothing and Miscellaneous Superintendents: Cindy Raaf, Caitlin Ralstin, Bev Mentzer Please display in dry-cleaning bags.

Ladies Garments

CLASS 1 Vest **CLASS 2** Blouse **CLASS 3** Jumper **CLASS 4** Skirt **CLASS 5 Slacks** CLASS 6 Suit **CLASS 7** Dress **CLASS 8** Outerwear **CLASS 9** Pant Suit or Jumpsuit CLASS 10 Dress. Formal or Bridal

CLASS 11 Jacket, unlined CLASS 12 Jacket, lined

CLASS 13 Active wear **CLASS 14** Miscellaneous

Men's Garments

CLASS 21 Shirt **CLASS 22** Sport Coat

CLASS 23 Slacks

CLASS 24 Suit

CLASS 25 Active wear

CLASS 26 Outerwear

CLASS 27 Western Wear **CLASS 28** Miscellaneous

Children's Garments

CLASS 35 Best Dress

CLASS 36 Dress or Jumper **CLASS 37** Coat or Jacket

CLASS 38 Skirt or Pants

tic.

Quilts and Quilted Smaller than 45"x54" (perime-

ter 198" or less)

CLASS 3 Hand Quilted

CLASS 5 Hand Appliqued **CLASS 6** Machine Appliqued

Embroidered

CLASS 9 Pieced, embroidered, and appliqued, hand quilted CLASS 10 Pieced, embroidered, and appliqued, machine auilted

CLASS 11 Raw Edge Appliqued

CLASS 12 Raw Edge Pieced Wall CLASS 13 Hanging Pieced

CLASS 14 Wall Hanging Appliqued

Landscape/Portrait

CLASS 17 Fleece Throw

CLASS 20 Wearing Apparel Pieced

Appliqued

(Perimeter greater than 198")

CLASS 31 Machine Pieced

CLASS 32 Hand Quilted

CLASS 35 Machine Appliqued

CLASS 36 Hand Embroidered

CLASS 37

CLASS 38 Pieced, embroi-

CLASS 39 Play Clothes **CLASS 40** Shirt or Blouse **CLASS 41** Vest

DEPARTMENT CC

Quilts Superintendents: Donna Patterson, Sharon Suske Quilts will be covered with plas-

Items

CLASS 1 Hand Pieced

CLASS 2 Machine Pieced

CLASS 4 Machine Quilted

CLASS 7 Hand Embroidered CLASS Machine 8

CLASS 15 Wall Hanging

CLASS 16 Table Runner

CLASS 18 Pillow Pieced **CLASS 19** Pillow Appliqued

CLASS 21 Wearing Apparel

CLASS 22 Other

Quilts Larger Than 45"x54"

CLASS 30 Hand Pieced

CLASS 33 Machine Quilted

CLASS 34 Hand Appliqued

Machine Embroidered

dered, and appliqued, hand quilted

CLASS 39 Pieced embroidered, and appliqued, machine auilted

CLASS 40 Raw Edae Appliqued

CLASS 41 Raw Edge Pieced

CLASS 42 Tied Comforter CLASS 43 T-Shirt Quilt

CLASS 44 Scrap Crazy Quilt

CLASS 45 Pieced Quilt made by person over age 75

CLASS 46 Appliqued Quilt made by person over age 75 CLASS 47 Quilt Made from Quilt Top or Blocks Found and

CLASS 48 Quilt Made by a Group, Church, or Guild CLASS 49 Heirloom Quilt: Will be displayed, but not judged

CLASS 50 Other

Finished

DEPARTMENT DD Fine Arts

Superintendents: Grace Stacy, Jan Sorenson, Belinda Dyer Special Rules:

1. All pictures, drawings, and photographs must be in a frame and have wire on back to hang. 2. Photos showing a theme of wildlife in Woodson County entered in Open Class or 4-H photography divisions will be eligible for 3 overall cash awards sponsored by the Woodson County Chamber of Commerce. The Chamber of Commerce requests access to use winning photos.

Paintings

CLASS 1 Mixed Media CLASS 2 Oil or Acrylic

CLASS 3 Watercolor

CLASS 4 Pastels

CLASS 5 Charcoal Drawing

CLASS 6 Pencil Drawing CLASS 7 Pen and Ink

CLASS 8 Number Painting

CLASS 9 3-Dimensional Art

CLASS 10 Other Wall Hanging

Photography

Color (8"x10" or larger): **CLASS 11** Landscape

CLASS 12 People **CLASS 13** Animals

CLASS 14 Other

Black & White (8"x10" or larger):

CLASS 21 Landscape **CLASS 22** People **CLASS 23** Animals **CLASS 24** Other

DEPARTMENT EE Baked Products

Superintendents: Helen Stoll. Julie Boone, Linda Mentzer Special Rules:

- 1. Any baked product that can be removed from the pan should be placed on a plate. covered cardboard, or disposable container. Exhibits should be presented in food grade plastic bags or well covered with cellophane wrap.
- 2. No mixes will be accepted, except as an ingredient in a recipe.
- 3. All breads must be a loaf, at least 3 inches by 8 inches.
- 4. A portion of food will be left for exhibition.
- 5. All products must be made by exhibitor.
- 6. No perishable food products will be accepted.

Breads

CLASS 1 Loaf White Bread CLASS 2 Loaf Whole Wheat Bread

CLASS 3 Fancy Bread

CLASS 4 Loaf Nut Bread CLASS 5 Loaf Fruit Cake

CLASS 6 Coffee Cake

CLASS 7 White Rolls (3)

CLASS 8 Whole Wheat Rolls (3)

CLASS 9 Cinnamon Rolls (3) CLASS 10 Muffins (3)

CLASS 11 Baking Powder Biscuits (3)

CLASS 12 Cornmeal Quick Bread

CLASS 13 Bread Machine Bread: No mixes, not eligible for trophy.

CLASS 14 Bread Sculptures (see State Fair rule www.bit.ly/KSbread)

CLASS 15 Other

Cakes

(Cream Cheese frosting unacceptable)

CLASS 20 Best Decorated Cake (Cake will be left whole.) Decorated cakes will be kept for display.

CLASS 21 Novelty Cake CLASS 22 White Angel Food. not frosted

CLASS 23 Sponge Cake, not frosted

CLASS 24 Chiffon Cake, not frosted

CLASS 25 Chocolate Cake. frosted

CLASS 26 White Cake, frosted CLASS 27 Yellow Cake, frost-

CLASS 28 Spice Cake, frosted CLASS 29 Bundt Cake, frosted CLASS 30 Banana Cake, frost-

CLASS 31 Applesauce Cake, frosted

CLASS 32 Gingerbread **CLASS 33** Jelly Roll CLASS 34 Sugar-free Cake

CLASS 35 Other

Cookies

(3 per plate)

CLASS 40 Plain Sugar CLASS 41 Oatmeal

CLASS 42 Decorated

CLASS 43 Bar

CLASS 44 Pressed **CLASS 45** Dropped

CLASS 46 Refrigerator

Cookies

CLASS 47 Peanut Butter

CLASS 48 Brownies

CLASS 49 Chocolate Chip

CLASS 50 Ginger Snaps

CLASS 51 No-bake Cookies

CLASS 52 Cereal Treats **CLASS 53** Snickerdoodles

CLASS 54 Sugar-free Cookie

CLASS 55 Other

CLASS 56 President's Cookie Jar - fill a clear one-gallon glass iar with six varieties of cookies. Jar may be decorated. Cookies must be individually wrapped in clear plastic wrap. One cookie of each kind is to be placed on a plate to be judged. The winning iar is to be presented to the president of the Woodson County Fair Association during

Cupcakes

the Premium Sale.

CLASS 60 Chocolate, iced (3) CLASS 61 White, iced (3) **CLASS**

62 Sugar-free Cupcakes

CLASS 63 Other

Pies

(No perishable pies accepted)

CLASS 65 Cherry CLASS 66 Apple

CLASS 67 Berry

CLASS 68 Peach

CLASS 69 Apricot

CLASS 70 Sugar-free Pie CLASS 71 Other

Candy

(3 pieces cut in approximately 1" squares)

CLASS 75 Divinity CLASS 76 Fudge

CLASS 77 Peanut Brittle

CLASS 78 Caramel

CLASS 79 Other

DEPARTMENT FF Canned Products

Superintendents: Ellen Jackson, Brenda Schinstock Special Rules:

- 1. All entries must have been prepared since the previous
- 2. Exhibits must be sealed in clean standard canning jars with new two-piece lids. Only standard clear (not tinted) home canning jars with brand name on the jar will be accepted. All jars must be sealed when entered.
- 3. Recommended method of processing must be used. Recipes must be from 1995 to present. Processing methods that will be disqualified include: open kettle canning, oven canning, sun canning and using electric multi-cookers. For more information on electric multicookers, call the Extension office. Untested recipes will be disqualified for food safety reasons. Tested recipe resources are available at the Extension office
- 4. Pickles and sweet spreads must be finished by the water bath process.
- 5. Low acid products must be pressure processed.
- 6. Each jar exhibited must be labeled with a uniform label placed 1" from the base of the

jar. The label must not cover the brand name of jar. The label must include the canning method and process time, pressure (PSI) and the date processed (month and year).

Fruits

CLASS 1 Applesauce

CLASS 2 Apples

CLASS 3 Cherries, red sour

CLASS 4 Apricots

CLASS 5 Peaches

CLASS 6 Pears

CLASS 7 Plums

CLASS 8 Blackberries

CLASS 9 Other Berries

CLASS 10 Other Fruits

CLASS 11 Best collection of 3 different jars of fruit, other than single entry. Must be marked.

Vegetables

CLASS 20 Green Snap Beans **CLASS 21** Yellow Snap Beans

CLASS 22 Tomatoes (whole)

CLASS 23 Peas

CLASS 24 Spinach or Greens

CLASS 25 Corn

CLASS 26 Beets

CLASS 27 Carrots

CLASS 28 Rhubarb

CLASS 29 Sauerkraut

CLASS 30 Tomato Juice

CLASS 31 Potatoes

CLASS 32 Asparagus

CLASS 33 Other Vegetables

CLASS 34 Soups

CLASS 38 Best collection of 3 different vegetables, other than single entry. Must be marked.

Jellies, Jams, and Preserves CLASS 45 Best collection of 3 different kinds of Jellies. Must be marked.

CLASS 46 Apple Jelly

CLASS 47 Blackberry Jelly

CLASS 48 Crabapple Jelly

CLASS 49 Grape Jelly

CLASS 50 Plum Jelly

CLASS 51 Raspberry Jelly

CLASS ST Raspberry Jelly

CLASS 52 Other Jelly

CLASS 53 Best collection of 3 different kinds of Jams or Butters. Must be marked.

CLASS 54 Blackberry Jam

CLASS 55 Strawberry Jam

CLASS 56 Apple Butter

CLASS 57 Plum Butter

CLASS 58 Peach Butter

CLASS 59 Other Jams and Butters

CLASS 60 Best collection of 3 different kinds of preserves. Must be marked.

CLASS 61 Cherry Preserves

CLASS 62 Peach Preserves
CLASS 63 Pear Preserves

CLASS 64 Strawberry Preserves

CLASS 65 Tomato Preserves CLASS 66 Orange Marmalade CLASS 67 Other Preserves

Pickles

CLASS 80 Sweet Cucumber

CLASS 81 Bread and Butter Pickles

CLASS 82 Dill Pickles

and Marmalades

CLASS 83 Beet Pickles

CLASS 84 Mixed Pickles

CLASS 85 Other Pickles

CLASS 86 Pickled Relishes
CLASS 87 Other Pickled
Products

CLASS 88 Best collection of 3 different kinds of pickles. Must be marked.

Meats

CLASS 110 Mincemeat

CLASS 111 Poultry

CLASS 112 Pork

CLASS 113 Beef

CLASS 114 Fish

CLASS 115 Chili

CLASS 116 Meat Sauce

CLASS 117 Other

Vegetable Sauces

CLASS 125 Barbecue

CLASS 126 Spaghetti

CLASS 127 Taco

CLASS 128 Salsa

CLASS 129 Ketchup

CLASS 130 Chili

CLASS 131 Other

CLASS IST Office

DEPARTMENT GG

Floriculture

Superintendents: Ellen Hull, Toronto Ladies

Special Rules:

- 1. Containers must be furnished by exhibitor.
- 2. Classes are not interchangeable.
- Horticulture specimens and collections must have been grown by exhibitor; potted

house plants are to have been in exhibitor's possession at least six months. Spring container gardens are not considered potted plants and are not permitted.

- 4. Artistic arrangements are judged on artistic ability and the container.
- 5. Commercial florists, fillers, and purchased flowers are not permitted.
- 6. In Collections, blooms must be all one color.
- 7. No artificial flowers permitted.
- 8. Must furnish hanger for Hanging Baskets
- Miniature arrangements
 5"x5" should include container.
 Wild flowers or dried
- arrangements will not qualify for trophy.
- 11. Containers used in any arrangement must be of a non-deteriorating material.
- 12. All entries must be freestanding, easily moved, and not require any special equipment to display. Fair personnel do not water plants.
- 13. Limit of two exhibits per person, per class.
- 14. Any exhibits not meeting these rules or entered in an incorrect classification will be disqualified.

Specimens:

CLASS 1 Rose, any kind, any color

CLASS 2 Any Lily

CLASS 3 Dahlia, any kind, any color

CLASS 4 Gladiolus, one spike, any color

CLASS 5 Begonia, one stem

CLASS 6 Canna, one stem

CLASS 7 Geranium, one stem **CLASS 8** Coxcomb, one head

CLASS 9 Sunflower

CLASS 10 Large Zinnia, one bloom

CLASS 11 Small Zinnia, one bloom

CLASS 12 Large Marigold, specimen

CLASS 13 Small Marigold, specimen

CLASS 14 Hibiscus CLASS 15 Any flower not mentioned

Collections

CLASS 16 Zinnia, large flowered, 5 individual blooms CLASS 17 Zinnia, small flowered, 5 individual blooms CLASS 18 Marigold, large flowered, 5 individual blooms CLASS 19 Marigolds, small flowered, 5 individual blooms CLASS 20 Dahlias. 3 blooms

CLASS 21 Gladiolas, 3 spikes CLASS 22 Roses, 3 stems CLASS 23 Best display of any other annual

CLASS 24 Best display of any other perennial

Potted House Plants

(See special rule #3)

anv kinds

CLASS 25 Geranium

CLASS 26 Begonia

CLASS 27 African Violet

CLASS 28 Any plant not mentioned, flowering type

CLASS 29 Any plant not mentioned, foliage type

CLASS 30 Hanging basket,

foliage type CLASS 31 Hanging basket,

flowering type

Arrangements and Bouquets

CLASS 32 Best bouquet of wild

CLASS 32 Best bouquet of wild flowers
CLASS 33 Most artistic

CLASS 33 Most artistic arrangement of garden flowers CLASS 34 Dinner table arrangement

CLASS 35 Holiday arrangement

CLASS 36 Miniature arrangement, 5"x5"

CLASS 37 Best all one color bouquet

CLASS 38 Wild sunflower arrangement

CLASS 39 Cattail

DEPARTMENT HH Hand Crafted Arts

Superintendent: Elaine Morris, Gail Thornbrugh

Special Rules:

 Exhibits must have been made since the previous fair.
 Wall hangings must be finished to hang.

- All hobbies and collections are to be entered in window displays and not under Hand Crafted Arts.
- 4. Information pertaining to the barn quilt class: To be eligible for the Kansas State Fair, quilt blocks must be a 2'x2' square for youth (18 and under) and 4'x4' square for adults; quilt block cannot be on point (diamond shaped). It is recommended to use 3/8" or ½" thick MDO board.

Classes

CLASS 1 Wall Hanging
CLASS 2 Candles and

Arrangements

CLASS 3 Scrapbooks

CLASS 4 String Art

CLASS 5 Bead Work CLASS 6 Model, glue

CLASS 7 Model, snap

CLASS 8 Decorative Painting

CLASS 9 Tole Painting

CLASS 10 Figurines

CLASS 11 Handmade Cards

CLASS 12 Leather Craft CLASS 13 Country and Wood

CLASS 14 Pressed Flower Art

CLASS 15 Hand Sculpture Art CLASS 16 Barn Quilt

CLASS 16 Balli Quill

CLASS 17 Miscellaneous

Ceramics

CLASS 20 Glazed CLASS 21 Stained

CLASS 21 Stained
CLASS 22 Dry Brushed

CLASS 23 Other

Baskets

CLASS 30 Small

CLASS 31 Medium

CLASS 32 Large

DEPARTMENT JJ Handiwork

Superintendent: Tara Lind Special Rules: Open only to residents of Nursing Homes. Classes will be named at time of entry.

4-H/FFA YOUTH PROGRAM 2023 Woodson County

Special Rules for Youth Division

1. All exhibitors in this division must be a bona fide 4-H or FFA member in Woodson County.

Eligible 4-H age is 7 before January 1st of the current year and cannot have passed his/her 19th birthday by January 1st of the current year. 4-H members must attend 60% of their club meetings to be eligible to exhibit at the Woodson County Fair. College students must attend at least 2 meetings.

- 2. All entries must be current projects and 4-H members enrolled in the respective projects they show. Youth must be enrolled in the project by May 1st.
- 3. Exhibits must have identification cards or tags up at all times. These will be made available from the superintendents.
- 4. During conference judging, only one parent will be allowed to sit with exhibitor and judge. Additional family members will be asked to leave the area.
- 5. In Family and Consumer Sciences, each member is limited to two exhibits in each class unless otherwise stated. They may enter in all classes that correspond to their project phase.
- 6. Note "Special Rules" for each Division, as they will be followed.
- 7. 4-H exhibitors (individuals or group) should avoid using copyrighted and/or trademarked materials whenever possible by originating his/her own work. Copyrighted and/or trademarked materials used in banners, displays, demonstrations, posters, or other activities for endorsement or promotion instead of educational purposes be disqualified and will not be displayed or receive ribbons or premiums.
- 8. All entries, pen reservations, and livestock pre-entry forms must be in the Extension office by July 1.
- 9. No 4-H livestock that is exhibited in the Junior Division will be allowed to show in Open

Class.

- 10. Family nominations for livestock is allowed. Designation of ownership will be determined at fair during weigh-in.
- 11. A member must be present to show and sell all livestock unless an emergency is determined by the fair grievance committee.
- 12. Livestock exhibitors MUST wear blue leans and a white shirt during judging and the Premium Sale
- 13. In the 4-H Premium Sale. each 4-H member will be allowed to sell a maximum of two projects, and not more than one from any division. The 4-H Sale Committee has the right to reject or accept any project offered for sale. Sale animals must meet weight requirements of: Steer -1000 lbs., Lambs -100 lbs., Swine - 210 lbs., Goats - 60 lbs. Livestock sale forms must be turned in to Livestock Agent within 1/2 hour after the last livestock show.
- 14. THIS IS A TERMINAL SALE FOR ALL ANIMALS THAT GO THROUGH THE PREMIUM SALE. A \$15 fee per sale item will be applied. This fee is due with livestock destination cards. 15. If there are over 25 exhibitors in a showmanship class, it will be broken by age. 16. There will be no re-weighing of market livestock. If an animal doesn't meet the weight requirements, we will take the
- that will be the official weight. 17. Milk or milk replacer cannot be fed to any hogs while on the fairgrounds. Violators will be barred from selling those animals through the Premium Sale.

animal off of the scale, balance,

and re-weigh immediately, and

EXHIBIT WATCH AT THE FAIR

Monday, July 17 5-9 p.m. (lock buildings) TBA Tuesday, July 18, 9 a.m.-3 p.m. TBA Tuesday, July 18, 3-9 p.m. (lock buildings) TBA

BUILDING SET UP FOR FAIR AND CLEAN UP AFTER FAIR Set Up

Bressner Hall, Poultry Building TBA

4-H Building upstairs and downstairs TBA

Livestock and Show Barns TBA

Clean Up

Bressner Hall and basement of 4-H Building

TBA

Move chairs/tables from Show Arena and clean up poultry building

TBA

Pick up trash on entire fairgrounds and Saddle Club Arena, clean up livestock barns TBA

Junior Division DIVISION YA Beef Cattle

Superintendents: Michael Old, Nick Barney, Garrett Eggers Ring Assistant: Cody Wille, Announcer: Becky Farha Premium for Showmanship: Blue - \$4 Red - \$2 White - \$1 Premiums: Blue - \$6 Red - \$3 White - \$2

Special Rules:

- 1. All steers will be mouthed. Permanent incisor teeth cannot have erupted and all baby teeth must be present in order to show and sell
- 2. Each exhibitor is limited to 2 fans per exhibitor. All fans must have factory guards on them -NO EXCEPTIONS! All fans must be hung from wooden rafters

Lot 1 - Angus

Lot 2 - Hereford

Lot 3 - Limousin

Lot 4 - Maine Anjou

Lot 5 - Simmental

Lot 6 - Chianina

Lot 7 - Shorthorn

Lot 8 - Crossbreds

(10 - 13)**CLASS** 2 Pee Wee Showmanship (7 - 9)

CLASS 0 Senior Showmanship

CLASS 1 Junior Showmanship

(14 - 19)

CLASS 3 Market Steers: Division 1 - Purebred English bred: Division 2 - Crossbred

CLASS 4 Prospect Steers (not eligible for premium sale)

CLASS 5 Junior Heifer Calves **CLASS 6** Senior Heifer Calves CLASS 7 Summer Yearling Heifers

CLASS 8 Junior Yearling Heifers

CLASS 9 Senior Yearling Heifers

CLASS 10 2-year-olds and older Cows

CLASS 11 Cow/Calf Pairs CLASS 12 Woodson County Born Beef - Limited to one head per exhibitor

Classes 5-9 may be combined if there are a low number of exhibits within a breed. Classes will have a maximum of not over a 4-month age spread.

DIVISION YB Bucket Calf

Superintendent: Becky Farha, Casev Diver Premium: Blue \$4 Red \$2 White \$1

Special Rules:

- 1. All calves will be inspected. Any sick calves will not be allowed to show or stav at the fairgrounds.
- 2. Calves shall be born on or after January 1 of the current
- 3. All calves must be ear tagged at small animal weigh-in.
- 4. Bucket calves will be judged on the following basis:
- A. What the 4-H member has learned about caring for and raising the calf.
- B. How much the 4-H'er has learned and can do without parental help will be emphasized.
- C. The general health of the calf and knowledge of the 4-

H'er in health-related areas.

D. The quality of the animal is not of key importance when iudging.

5. Bucket calves will not sell in the Premium Sale.

6. The show will be divided based on the 4-H'ers age on January 1 of the current year.
7. All calves must have been

raised on the bottle.

8. Bucket calves must not be clipped.

9. All male calves must be castrated

CLASS 1 Ages 7-8 CLASS 2 Ages 9-10 CLASS 3 Ages 11-12

DIVISION YC Dairy Cattle

Superintendent: Steve Morrison

Premium for Showmanship: Blue - \$4 Red - \$2 White - \$1 Premiums: Blue - \$6

Red - \$3 White - \$2

Special Rule: Each exhibitor is limited to 2 fans per exhibitor. All fans must have factory guards on them - NO EXCEPTIONS! All fans must be hung from wooden rafters.

CLASS 1 Senior Showmanship, 14 and older CLASS 2 Junior Showmanship, 10 - 13 years old

CLASS 3 Pee-Wee Showmanship, 7 - 9 years old CLASS 4 Heifer Calves

CLASS 5 Yearling Heifers, over 1 and under 2

CLASS 6 Heifers, over 2 and under 3

CLASS 7 Cows over 3

DIVISION YD Sheep

Superintendents:

Steve Morrison, Pat Collins, John Pringle, Michael Morrison Ring Assistant: Sadye Coltrane Announcer: Aidan Yoho

> Premium: Blue \$4 Red \$2 White \$1

Lot 1 - Hampshire

Lot 2 - Suffolk

Lot 3 - Crossbred

Lot 4 - Dorset

Lot 5 - Montadale Special Rules:

1. ALL MARKET LAMBS MUST BE SHOWN IN SHORT FLEECE WITH NO EVIDENCE OF BLOCKING. Ewes and Market Lambs must be "slick shorn" above the knee and hock joints, including the head. A maximum of 0.2 (two tenths) inch of wool is permitted.

2. Fitting: Paint or adhesives will not be permitted for use on sheep.

3. All sheep must be identified with a scrapie tag.

CLASS 0 Senior Showmanship (14 - 19)

CLASS 1 Junior Showmanship (10 - 13)

CLASS 2 Pee Wee Showmanship (7 - 9)

CLASS 3 Market Lamb - classes broken by weight

CLASS 4 Ewe Lamb

CLASS 5 Ewe (yearling and older)

CLASS 6 Prospect Lambs (Not eligible for Premium Sale

DIVISION YE Meat Goats

Superintendents:

Steve Morrison, Pat Collins, John Pringle, Michael Morrison Ring Assistant: Sadve Coltrane

> Announcer: Aidan Yoho Premium: Blue \$4 Red \$2 White \$1

Special Rules:

1. Classes: Market goat classes can be either wethers or doe kids.

2. Market animals must have all milk teeth in place.

3. Market goats must be polled, dehorned, or have their horns tipped before arrival on the grounds.

4. Market goats must be slick shorn with 3/8 inch of hair or less.

5. Minimum weight is 60 pounds with no maximum weight.

6. Goats must be shown with all four feet on the ground. Exhibitors may use a collar, a

collar with a short lead, or a halter when showing. Medium/ 3mm or smaller pinch collars will be allowed.

7. All meat goats must be identified with a 4-H market tag as well as a scrapie tag.

8. All breeds show together. Classes will be broken down by weight.

9. FITTING: Paint or adhesives will not be permitted for use on meat goats.

10. All goats must be identified with a scrapie tag.

CLASS 1 Senior Showmanship (14 - 19)

CLASS 2 Junior Showmanship (10 - 13)

CLASS 3 Pee Wee Showmanship (7 - 9)

CLASS 4 Market Goats - classes broken by weight

CLASS 5 Breeding Meat Goat DIVISION YF

Dairy Goats

Special Rules:

1. Must be identified with a scrapie tag or tattoo.

2. Breeds should be stated at time of entry.

3. Exhibitors are required to use collars or collars with a short lead.

CLASS 0 Senior Showmanship (14 - 19)

CLASS 1 Junior Showmanship (10 - 13)

CLASS 2 Pee Wee Showmanship (7 - 9)

CLASS 3 Nanny kids under 1 year

CLASS 4 Does over 1 year
DIVISION YG
Swine

Superintendents: Jay Weseloh, Philip Collins, Casey Diver, John Weseloh

Ring Assistant: Tayla Baker, Announcer: Cindy Baker Premium: Blue \$4 Red \$2 White \$1

Special Rules:

1. All clipping and/or shearing of hogs is prohibited on the grounds of the Woodson County Fair. No hogs may be restrained on the fairgrounds



Red Barn Veterinary Service LLC

1520 1300 St., Iola 620-365-3964



- Electrical
- Lumber
- Insulation
- Hot water tanks
- Concrete
- Lawn & garden
- Rental equipment Screen & window repair
- Valspar paint · Ammunition & archery

Mon. - Sat. 7:30 a.m. - 5 p.m. | Est. 1967 215 W. Rutledge St., Yates Center









We want to help you, our customers, more than just filling prescriptions. We are here to work directly with your healthcare provider.

112 W. Rutledge • Yates Center, KS (620) 625-2221





Auction service for household or business sales in Woodson County and surrounding areas

620-228-3818

Good luck to all participants!

1 W Madison Ave | Iola emprisebank.com 620.365.6921



Member FDIC

Need Auto Parts? See Us!

HOURS: Mon - Fri 8:00 A.M. - 5:30 P.M. Sat 8:00 A.M. - 2:00 P.M.



Sievers Auto LLC

806 W. Mary, Yates Center 620-625-3251 FIND US ON FACEBOOK

isuran Loren Korte • Rosan Williams





Iola, KS

Humboldt, KS (620) 365-6908 (620) 473-3831

Moran, KS (620) 237-4631

LIFE | HOME CROP/FARM | AUTO | BUSINESS psi-insurance.com



Piqua State Bank

701 W. Mary, Yates Center

(620) 625-2191 Member FDIC

Internet banking for your convenience.

piquastatebank.com





FREE LOCAL DELIVERY

109 W. Mary, Yates Center, KS

620-625-2943 Find us on Facebook!

- Floral Arrangements & Customizable Floral Subscriptions
- Gift Items & Cards
- House Plants
- Grave Decorating
- Garden Supplies
- Fully Stocked Greenhouse - Open Seasonally
- Home to Local Boutique Market 54+75

We offer FREE insurance quotes for all residents of Yates Center, Burlingotn, Lebo, Gridley, LeRoy, Waverly, Emporia, Madison, and surrounding communities. We have the conveniences of modern technology combined with good old-fashioned customer service and the desire to help others.




J.J. Edwards State Farm® Insurance Agent 105 N. State St., Yates Center 620-625-3139

Insurance Services:
Auto | Home | Property | Business | Life | Health

Financial Services:
Banking | Mutual Funds | Annuities





by snare, wire, rope or other means unless under the supervision and/or direction of the show official veterinarian.

CLASS 0 Senior Showmanship (14 - 19) CLASS 1 Junior Showmanship (10 - 13)

CLASS 2 Pee Wee Showmanship (7 - 9)

CLASS 3 Market Pig - classes broken by weight

CLASS 4 Gilt - classes broken by breed

DIVISION YH

Horses

Superintendent:

Tasha Steele, Casey Diver Premium:

Blue \$4 Red \$2 White \$1 Special Rules:

- 1. Proof of negative Coggins test taken within the past 12 months is required for all horses.
- 2. Age of a horse is determined as of January 1 of the year in which it is born. All 4-H horses must have 4-H I.D. papers turned in to the Extension Office by May 1. These will be checked at the horse show. Stallions may be shown as weanlings only.
- 3. Dress Code: A) Long sleeve white shirt, blue jeans, boots and hat are required in classes 1 17.
- B) Hats and short sleeved shirts are optional in classes 18 28.
- 4. A 4-H'er can show in only one horsemanship class.
- 5. Riding helmets are optional. **CLASS 1** Showmanship at Halter (14 19)

CLASS 2 Showmanship at Halter (10 - 13)

CLASS 3 Showmanship at Halter (9 and under)

CLASS 4 Weanlings

CLASS 5 Yearlings

CLASS 6 Two-year-old mares CLASS 7 Mares 3 years and older

CLASS 8 2-year-old geldings **CLASS 9** Geldings 3 years and older

CLASS 10 Ponies 56" and under

CLASS 11 Donkeys

Break for Open Class

Halter Show
CLASS 12 Western

Horsemanship (14 and older)

CLASS 13 Western

Horsemanship (13 and under)

CLASS 14 Walk-Trot

Horsemanship (9 and under)

CLASS 15 Western Pleasure
(14 and older)

CLASS 16 Western Pleasure (13 and under)

CLASS 17 English Pleasure (14 and older)

CLASS 18 English Pleasure (13 and under)

CLASS 19 Reining (14 and older)

CLASS 20 Reining (13 and under)

CLASS 21 Pole Bending (14 and older)

CLASS 22 Pole Bending (13 and under)

CLASS 23 Barrel Racing (14 and older)

CLASS 24 Barrel Racing (13 and under)

CLASS 25 Flag Race (14 and older)

CLASS 26 Flag Race (13 and under)

DIVISION YI

Livestock Showmanship Contest (Round Robin)

Superintendents: Cassidy Lutz, Hunter Nickell, Garrett Eggers, Pat Collins, Philip Collins

Announcer: Shiloh Eggers

Special Rules:

- 1. There must be a minimum of three exhibitors (that show in showmanship) of the eligible age within species to have that species in the round robin contest. All participants in the round robin showmanship must have received a blue or better in their species to be eligible to show in the round robin.
- Pee Wee Showmen are not eligible to participate in the round robin. Judging is based on preparation of their own animals, their apparent training

and the appearance and behavior of the showman.

3. First place exhibitors of a division will show the first place animal of the other divisions. However, if there is only one winner in a division, then they have their choice of animals to show in the other divisions

DIVISION YJ Dogs

Judging will be Monday at 8:30 a.m. in the Show Arena

Superintendent: Valerie McGee

Premiums:

Blue \$3 Red \$2 White \$1

Special Rules:

- 1. Pre-entries are required. Exhibitors must be enrolled in the 4-H Dog project.
- 2. Dogs must be kept on leash at all times, except when being judged. Choke collars are mandatory. Exhibitor must have trained the dog exhibited.
- 3. All dogs never shown in competition should begin the novice class. If an animal has received a blue ribbon 3 times in Obedience class, he is not eligible to show in the class again, but must advance.
- 4. The State 4-H Dog Show Immunization Record must be shown to the superintendent prior to the show.

Showmanship

CLASS 1 Junior (ages 7 - 13) CLASS 2 Senior (Ages 14 and older)

Obedience

CLASS 3 Pre-novice - for first year members that do not wish to participate in one of the other obedience classes. Same as "Novice" only dogs stay on leash at all times. May enter in this class only one time.

CLASS 4 Novice

CLASS 5 Advanced or Graduate Novice

Agility

Dogs must be at least 12 months old. 170 points is required to advance to State Fair.

CLASS 6 Small dogs - under

15 inches at withers CLASS 7 Medium dogs - 15-20 inches at withers

CLASS 8 Large dogs - more than 20 inches at withers.

Mandatory Obstacles

Dog Walk, A Frame, Open Tunnel, Closed Tunnel, Hoop Tunnel, Teeter-Totter, Pause Table, Single Bar Jump.

Optional Obstacles

Tire or Circle Jump, Log Jump, High Jump, Bush Jump, Window Jump, Lattice Fence Hurdle, Single Bar Jump. (1-2 sets of 3)

DIVISION YK Poultry

Superintendent: Čindy Baker Assistant: Tayla Baker, Hannah Sterling Premiums:

Blue \$1 Red 75¢ White 50¢ **Special Rules:**

- 1. Entries receiving a blue award or better are eligible for the State Fair.
- 2. Grand Champion and Reserve Grand Champion meat pens may be eligible to sell at the 4-H Premium Sale.
 3. Exhibitors are responsible for
- 3. Exhibitors are responsible for feeding and watering their birds.
- 4. Cages will be reserved for entries. Entries should be received by the Extension Office by July 1. Breeds should be stated at time of pre-entry.
- 5. Entries will be accepted in the classes listed below.
- All animals will be inspected.
 If ear mites or other transferable pest/diseases are found, animals will be sent home.

CLASS 1 Standard Breeds - Large Fowl - One young bird of either sex.

CLASS 2 Standard Breeds - Large Fowl - One old bird of either sex.

CLASS 3 Standard Breeds - Bantams - One young bird of either sex.

CLASS 4 Standard Breeds - Bantams - One old bird of either

CLASS 5 Production Pullets -

Pen, 3 Standardbred, Crossbred or Strain-cross pullets to be judged on egg production only.

CLASS 6 Production Hen -Pen, 3 Standardbred, Crossbred or Strain-cross hens to be judged on egg production qualities only.

CLASS 7 Dual purpose Pullets
- Pen, 3 such as Rhode Island
Reds, New Hampshire,
Plymouth Rocks, etc.

CLASS 8 Dual purpose hens -Pen, 3 such as Rhode Island Reds, New Hampshire, Plymouth Rocks, etc.

CLASS 9 Meat-type Chickens -Pen, 3 Standardbred, Crossbred, or Strain-cross birds of the same sex to be judged on meat production qualities only.

CLASS 10 Turkeys, all breeds - 1 bird of either sex.

CLASS 11 Ducks, all breeds - 1 bird of either sex.

CLASS 12 Geese, all breeds - 1 bird of either sex.

CLASS 15 Pigeons - Old Cock (hatched in previous calendar year).

CLASS 16 Pigeons - Old Hen. **CLASS 17** Pigeons - Young Cock (hatched in this calendar year).

CLASS 18 Pigeons - Young Hen

CLASS 19 Showmanship - 10 and over

CLASS 20 Showmanship - 9 and under

DIVISION YL Rabbits

Superintendent: Cindy Baker Assistants: Tayla Baker, Hannah Sterling Premiums:

Blue \$1 Red 75¢ White 50¢ **Special Rules:**

- Exhibitors are responsible for feeding and watering their rabbits.
- Exhibitors are to provide feeders and waterers, which should be marked for identification.
- 3. Cages will be reserved for

entries. Entries should be received by the Extension Office by July 1.

- 4. Breeds should be stated at time of pre-entry. Only breeds accepted by the Kansas State Fair will be accepted.
- 5. Only purebred rabbits receiving a blue award or better are eligible for State Fair.
- 6. Grade rabbits (not purebred) will be judged in separate categories and are not eligible for Grand Champion Awards, with the exception of the Meat Pen.
- 7. Grand and Reserve Champion Meat Pen may be eligible to sell at the 4-H Premium Sale.
- 8. Entries in the classes below will be accepted in all standard breeds.
- Ages for the showmanship classes are before January 1 of the current year.
- 10. All animals will be inspected. If ear mites or other transferable pest/diseases are found, animals will be sent home.

CLASS 20 Pre-junior doe (only breeds of Argente Braun, Beveren, Blanc de Hotot, Californian, Champagne D'Argent, Checkered Giant, American Chinchilla, Giant Chinchilla, Cinnamon, Crème D'Argent, New Zealand, and Palomino).

CLASS 21 Junior doe - Under 6 months of age.

CLASS 22 6-8 months doe (only breeds of American, Giant Angora. Argente Braun Beveren. Blanc de Hotot. Californian. Champagne D'Argent, Checkered Giant, American Chinchilla, Giant Chinchilla, Cinnamon, Crème D'Argent. Flemish Giant. English Lop, French Lop, New Zealand Palomino. Silver Fox).

CLASS 23 Senior doe - 8 months of age and over for breeds in Class 22, 6 months and over for all other breeds.

CLASS 30 Pre-junior buck

(same breeds as class 20). **CLASS 31** Junior buck - Under 6 months of age.

CLASS 32 6-8 months buck (same breeds as Class 22).

CLASS 33 Senior buck - 8 months of age and over for breeds in Class 22. 6 months and over for all other breeds.

CLASS 40 Meat pen - Three (3) rabbits, all one recognized breed and variety, minimum weight 3 ½ pounds each, maximum weight 5 ½ pounds. Not over 70 days of age. Will be judged on their meat qualities, condition, and uniformity.

Fur Classes

CLASS 50 Normal white fur. CLASS 51 White Satin fur.

CLASS 52 White Rex fur.

CLASS 53 White Wool.
CLASS 54 Normal colored fur.

CLASS 55 Colored Satin fur.

CLASS 56 Colored Rex fur.
CLASS 57 Colored Wool.
Colored and white fur entries
must be made from rabbits that
are entered in the regular breed
classes 20 through 33.

Rabbit Showmanship

CLASS 60 Showmanship - 10 and over

CLASS 61 Showmanship - 9 and under

DIVISION YM Field Crops

Exhibited in Bressner Building Superintendents: Casey Diver, Joe and Karen Grisier Assistant: Cody Wille Premiums:

Blue \$1.25 Red \$1 White 75ϕ Special Rule: 4-H members may exhibit in the Open Class with separate entries. If variety is not named where requested, ribbon placing will drop one placing.

CLASS 1 White Field Corn, (10 ears). Variety must be named. CLASS 2 Yellow Field Corn, (10 ears). Variety must be named.

CLASS 3 Corn. Exhibit to consist of one-gallon sample. Variety must be named.

CLASS 3 Hybrid Grain

Sorghum (10 heads). Hybrid must be named.

CLASS 4 Other Grain Sorghum Varieties (10 heads). Variety must be named.

CLASS 5 Hybrid Forage Sorghum (5" bundle, tied). Hybrid must be named.

CLASS 6 Other Forage Sorghum (5" bundle, tied). Variety must be named.

CLASS 7 Wheat (one gallon). Variety must be named.

CLASS 8 Soybeans. Exhibit to consist of one-gallon sample of seed from most recent harvest. Variety must be named.

CLASS 9 Soybeans. Bundle of five plants from most recent harvest. Variety must be named.

CLASS 10 Oats. Exhibit to consist of one-gallon sample. Variety must be named.

CLASS 11 Barley. Exhibit to consist of one-gallon sample. Variety must be named.

CLASS 12 Alfalfa. Exhibit to consist of one gallon of seed. Variety must be named.

CLASS 13 Edible field beans: Exhibit to consist of one-gallon sample of seed from most recent harvest

CLASS 14 Edible field beans: Bundle of five plants (with roots intact) from most recent harvest. (Example - Lentils)

CLASS 15 Alfalfa Hay: Exhibit to consist of one flake or slice from a rectangular bale, or a 10-inch section cut from a round bale. The flake or slice should be approximately 6 inches in thickness and tied in two directions. Variety must be named.

CLASS 16 Native Grass Hay: Ten-inch flake or slice, 6 inches thick and tied in two directions CLASS 17 Cool Season Grass Hay (e.g., fescue, etc.): Teninch flake or slice, 6 inches thick and tied in two directions. Variety must be named.

CLASS 18 Brome Grass. Exhibit to consist of one-gallon sample of seed.

CLASS 19 Other Tame Grasses. Exhibit to consist of one-gallon sample of seed.

CLASS 20 Sunflowers (3 heads). Variety must be named

CLASS 21 Sunflower seeds . Exhibit to consist of one-gallon jar.

CLASS 22 Miscellaneous Crops. Exhibit to consist of one-gallon sample of seed or 10 heads produced from current project. Variety must be named. CLASS 23 Cotton: Provide 10 open bolls, not 1- plants. Place bolls in a bag that can breathe (not a sealed plastic bag), so mold doesn't develop.

DIVISION YN Fruits and Vegetables

Exhibited in Bressner Building Superintendents: Casey Diver, Joe and Karen Grisier Assistants:

Cody Wille, Lauren Schultz Premiums:

Blue \$1.25 Red \$1 White 75ϕ Quality and condition of exhibit will be considered. For the following classes, use the lists below to determine the quantity for your exhibit.

CLASS 1 Plate of Small Vegetables

CLASS 2 Plate of Medium Vegetables

CLASS 3 Plate of Large Vegetables

CLASS 4 Culinary Herbs - 6 stems
CLASS 5 Plate of Small Fruits -

half pint box

CLASS 6 Plate of Tree Fruits -

CLASS 7 Grapes - plate of 2 bunches

5 each

CLASS 8 Garden Display. Exhibit consists of five different fresh vegetables. Canned vegetables are not acceptable. Only one variety of a specific vegetable may be exhibited. The number of the five vegetables to be exhibited is as follows:

Large Vegetable

One each: Watermelon,

Eggplant, Squash, Cabbage, Pumpkin, Cantaloupe, or similar size vegetable

Medium Vegetables

Five Each: Cucumbers, Peppers, Tomatoes, Parsnips, Carrots, Okra, Beets, Irish Potatoes, Onions, Sweet Potatoes, Radishes, or similar size vegetables

Small Vegetables

12 Each: Green Snap Beans, Wax Beans, Peas, or similar size vegetables

DIVISION YO Forestry

Exhibited in Bressner Building Premiums:

Blue \$1.25 Red \$1 White 75¢ **Special Rule**

Leaf exhibits are to be mounted on 8 ½ x 11 heavy stock paper and placed in loose leaf binders. Tree samples must be identified; all classes should say (Qty.) different native Kansas trees.

CLASS 1 Beginners - Leaf, twig and fruit of 5 different kinds of forest trees or leaves of 10 different forest trees (not fruit trees).

CLASS 2 Intermediate - Leaf, twig and fruit of 10 different kinds of forest trees or leaves from 20 different forest trees.

CLASS 3 Advanced - Leaf, twig, and fruit of 20 different kinds of forest trees or leaves of 40 different forest trees.

DIVISION YP 4-H STEM - Ag Mechanics

Exhibited in

4-H Community Building Superintendent: Chuck Sievers Assistant: Jesse Stockebrand Premiums: Blue \$3

Red \$2.50 White \$1.75

A complete list of rules can be found online: www.kansas4-h . o r g / e v e n t s -activities/fairs/kansas-state-fair/index.html or at the Extension office.

1. Each exhibitor may enter one exhibit per class.

CLASS 1 Welding IntroductoryLevel I (about 1-3 years'

experience)

CLASS 2 Welding Experienced - Level 2 (about 4-6 years' experience)

CLASS 3 Welding - Advanced -Level 3 (about 7-9 years' experience)

CLASS 4 Welding - Master -Level 4 (10 or more years" experience)

CLASS 5 Smithing Introductory - Level I (about 1-3 years' experience)

CLASS 6 Smithing Experienced - Level 2 (about 4-6 years' experience)

CLASS 7 Smithing - Advanced - Level 3 (about 7-9 years' experience)

CLASS 8 Smithing - Master - Level 4 (10 or more years" experience)

CLASS 9 Brazing

Introductory - Level I (about 1-3 years' experience)

CLASS 10 Brazing - Experienced - Level 2 (about 4-6 years' experience)

CLASS 11 Brazing - Advanced - Level 3 (about 7-9 years' experience)

CLASS 12 Brazing - Master - Level 4 (10 or more years" experience)

4-H STEM - Architectural Block Construction

Exhibited in the 4-H
Community Building
Superintendent: Chuck Sievers
Assistant: Jesse Stockebrand

Premiums: Blue \$3 Red \$2.50 White \$1.75

Description:

This project allows youth to explore architectural design in a three-dimensional space. The intent for this program is to allow youth to explore the construction and gain knowledge through interaction with a common toy. This division is not intended for youth wishing to exhibit constructed kits. Kits and non-diorama displays should not be displayed in this division.

A complete list of rules can be found online: www.kansas4-

h . o r g / e v e n t s - activities/fairs/kansas-state-fair/index.html or at the Extension office.

CLASS 16 Junior: Interlocking Brick Diorama built from scratch.

CLASS 17 Intermediate: Interlocking Brick Diorama built from scratch.

CLASS 18 Senior: Interlocking Diorama built from scratch.

4-H STEM - Robotics

Exhibited in Bressner Building Superintendent: Linda Wille Assistant: Josiah Stockebrand Premiums:

Blue \$2 Red \$1.50 White \$1 A complete list of rules can be found online: www.kansas4-h . o r g / e v e n t s -activities/fairs/kansas-state-fair/index.html or at the Extension office.

Novice - One to Two years in the Robotics Project

CLASS 1 Robot made from a purchased kit.

CLASS 2 Robot designed and constructed by exhibitor (not a mere modification of an existing robot kit or plan).

CLASS 3 Junk drawer robotics-based curriculum robot.

CLASS 4 Robot designed and constructed by exhibitor or from commercial kit that is operated by a remote control device.

Intermediate - Three to Four years in the Robotics Project

CLASS 5 Robot made from a purchased kit.

CLASS 6 Robot designed and constructed by exhibitor (not a mere modification of an existing robot kit or plan).

CLASS 7 Junk drawer robotics-based curriculum robot.

CLASS 8 Robot designed and constructed by exhibitor or from commercial kit that is operated by a remote control device.

Professional - Five or more years in Robotics Project

CLASS 9 Robot made from a purchased kit.

CLASS 10 Robot designed and constructed by exhibitor (not a

mere modification of an existing robot kit or plan).

CLASS 11 Junk drawer robotics-based curriculum robot.

CLASS 12 Robot designed and constructed by exhibitor or from commercial kit that is operated by a remote control device.

Team Robotics Project

CLASS 13 Robot designed and constructed by two or more 4-H Space Tech project members. The robot must not be a mere modification of an existing robot kit or plan. The robot may be a programmable type that is made from a commercial (purchased) kit.

4-H STEM - Rocketry

Exhibited in Bressner Hall Superintendent: Linda Wille Assistant: Josiah Stockebrand Premiums:

Blue \$2 Red \$1.50 White \$1 **Special Rules:**

1. If two rockets are entered, one rocket must be a "model rocket kit' and the second one may be entered into any other applicable class. An exhibitor may not enter two rockets in the same class.

A complete list of rules can be found online: www.kansas4-h . o r g / e v e n t s -activities/fairs/kansas-state-fair/index.html or at the Extension office.

Exhibitors through 13 years old

CLASS 1 Rocket made from kit. Include plans.

CLASS 2 Rocket made from kit with prefabricated plastic fin assemblies and prefinished rocket parts.

CLASS 3 Rocket designed by exhibitor, not merely modification of an existing kit rocket include original plans. (Ages 11-13)

CLASS 4 Rocket designed by 2 or more exhibitors, not merely modification of an existing kit rocket - include original plans.
CLASS 5 Scale Model Rocket

made from kit. Includes plans. **CLASS 6** Scale Model Rocket

designed by exhibitor; not merely a modification of an existing kit. Includes original plans and stability testing. (Ages 11-13)

Exhibitors 14 and older

CLASS 7 Rocket made from kit

CLASS 8 Rocket designed by exhibitor, not merely modification of an existing kit rocket include original plans.

CLASS 9 Rocket designed by 2 or more exhibitors, not merely modification of an existing kit rocket - include original plans.
CLASS 10 Scale Model Rocket

CLASS 10 Scale Model Rocket made from kit. Includes plans. CLASS 11 Scale Model Rocket designed by exhibitor; not merely a modification of an existing kit. Includes original plans and stability testing.

4-H STEM - AstronomyExhibited in Bressner Hall
Superintendent: Linda Wille

Assistant: Josiah Stockebrand
Premiums:

Blue \$2 Red \$1.50 White \$1 A complete list of rules can be found online: www.kansas4-h . o r g / e v e n t s -activities/fairs/kansas-state-fair/index.html or at the Extension office.

CLASS 1 Telescope made from kit

CLASS 2 Telescope made from original design.

4-H STEM - Computers

Exhibited in Bressner Hall Superintendent: Linda Wille Assistant: Josiah Stockebrand Premiums:

Blue \$2 Red \$1.50 White \$1 A complete list of rules can be found online: www.kansas4-h . o r g / e v e n t s -activities/fairs/kansas-state-fair/index.html or at the Extension office.

CLASS 3 Computer program, application, app, script, or coded system that is new and unique (not merely a file run in a program, such as a 'word document' or a picture drawn in 'Microsoft Paint.')

CLASS 4 Computer presentation (power point, web page/site, animated graphics, etc.)

CLASS 5 Single computer system (web server, database server, etc.)

CLASS 6 Networked system consisting of two or more computers

CLASS 7 Chip system - a small (8"X8"X8") programmed physical device that accomplishes a specific task.

4-H STEM

Unmanned Aerial Systems

Exhibited in Bressner Hall Superintendent: Linda Wille Assistant: Josiah Stockebrand Premiums:

Blue \$2 Red \$1.50 White \$1 A complete list of rules can be found online: www.kansas4-h . o r g / e v e n t s -activities/fairs/kansas-state-fair/index.html or at the Extension office.

Introductory: 7-9 years old CLASS 52 Unmanned Aerial System Kit operated by a remote-controlled device.

Intermediate Division 9-13 years old

CLASS 1 Unmanned Aerial System designed and constructed by exhibitor that is operated by a remote-controlled device. The UAS must not be a mere modification of an existing kit or plan. You may not exhibit a UAS that is purchased off the shelf in this class.

CLASS 2 Practical application of an Unmanned Aerial System constructed from a commercial (purchased) kit. This includes the UAS, plus one or more of the following: video, notebook, poster, display board, etc. This class is separate from educational exhibits. A tangible use would be mapping Russian olive trees, eroded soils, and bindweed in fields, etc. There are also many other non-agricultural UAS uses that would be appropriate for this class.

Senior Division: 14 years and older

CLASS 3 Unmanned Aerial System designed and constructed by exhibitor that is operated by a remote controlled device. The UAS must not be a mere modification of an existing kit or plan. You may not exhibit a UAS that is purchased off the shelf in this class

CLASS 4 Practical application of an Unmanned Aerial System constructed from a commercial (purchased) kit. This includes the UAS, plus one or more of the following: video, notebook, poster, display board, etc. This class is separate from educational exhibits. A tangible use would be mapping Russian olive trees, eroded soils, and bindweed in fields, etc. There are also many other non-agricultural UAS uses that would be appropriate for this class.

4-H STEM Posters, Notebooks, and Display Boards

Exhibited in Bressner Hall Superintendent: Linda Wille Assistant: Josiah Stockebrand Premiums:

Blue \$2 Red \$1.50 White \$1 A complete list of rules can be found online: www.kansas4-h . o r g / e v e n t s - activities/fairs/kansas-state-fair/index.html or at the Extension office

CLASS 1 Junior Division 7-8 years old, educational exhibits in projects listed in 12e above CLASS 2 Intermediate Division 9-13 years old, educational exhibits in projects listed in 12e above.

CLASS 3 Senior Division 14-18 years in old, educational exhibits in projects listed in 12e above.

DIVISION Q Energy Management

Exhibited in Bressner Hall Superintendent: Linda Wille Assistant: Josiah Stockebrand Premiums: Blue \$2 Red \$1.50 White \$1 1. Items that have been in use should be cleaned for exhibit.

2. A sheet of operating instructions must be furnished for any exhibit not self-explanatory.

3. Projects in classes 60, 62, and 62 must be operable using only 110 or 120V AC or battery power. If battery power is required, batteries must be fur-

4. Any project with a complexity of size or electronics must have (a) instructions for assembly and use and (b) equipment available at the time of judging for actual testing of the equipment.

No hand dipped solder may be solder may be used on exhibits.

CLASS 4 AC Electric: Electric projects with a 110 or 120 V alternating current (AC) power source. Some project examples are household wiring demonstrations, small appliances extension cords, trouble lights, indoor or outdoor wiring boards, or shop lights. Projects may be a restoration or original construction. The project must be operational and meet minimum safety standards. AC proiects must be 110/120 V. no 240 V exhibits are allowed, and must be constructed such that the judges have wiring access to examine the quality and safety of workmanship.

CLASS 5 DC Electric: Electric projects with a battery or direct current power source. This class includes electric kits or original projects. This class also includes demonstration DC powered project. Examples include: wiring two- or threeswitches. difference between series/parallel lighting circuits or wiring doorbells switches. All DC electric projects must include batteries supplied by 4-H'er. Projects must be constructed such that the judges have access to examine the quality of wiring workmanship.

CLASS 6 Electronic: Electronic projects with a battery or direct current power source. This class includes electronic kits or original projects. Examples include radios, telephones, toy robots, light meters, security systems, etc. May be constructed using printed circuit board. wire wrap, or breadboard techniques. Include instruction/ assembly manual if from a kit. Include plans if an original proiect. Projects must be constructed such that the judges have access to examine the quality of wiring workmanship.

CLASS 7 Educational Displays and Exhibits: The purpose of the educational display and exhibit is to educate the viewer about a specific area of the 4-H electrical or electronics project. The display or exhibit should illustrate one basic idea. This class includes any educational displays, exhibits or science fair type projects which DO NOT have a power source, i.e. exhibits, posters or displays of wire types, conduit types, electrical safety, tool or motor parts identification or electrical terminology. Educational displays and exhibits must be legible from a distance of four feet. using a maximum tri-fold size of 3' x 4'.

Small Engines

Exhibited in Bressner Hall Superintendent: Linda Wille Assistant: Josiah Stockebrand Premiums:

Blue \$2 Red \$1.50 White \$1 All exhibits should involve engines smaller than 20 horse-power for classes 4610-4612. Engine should contain no fuel in tank or carburetor. Displays are limited to 4' wide and 4' deep - both upright and floor displays.

CLASS 8 Display: Exhibit a display, selecting one of the following options: 1) a display identifying different engine or lawn and garden equipment

parts or a display showing the function of the various engine or lawn and garden equipment parts; OR 2) a display identifying and explaining the function(s) of different special tools needed for small engine work; OR 3) a display illustrating and providing the results of any one of experiments that are included in the project books. No complete engines, lawn tractors, tillers, chainsaws are permitted for display. Maximum trifold size is 3' x 4'.

CLASS 9 Maintenance: Exhibit a display that illustrates either: 1) Routine maintenance procedures OR 2) Diagnosing and troubleshooting specific problems in an engine. No complete engines, lawn tractors, tillers, chainsaws, etc. are permitted for display, using a maximum tri-fold size of 3' x 4'.

CLASS 10 Operation: Exhibit an operable small engine (no more than 20 HP) overhauled or rebuilt by the member. Include maintenance schedule for the engine and a brief description of steps taken by the member overhauling or rebuildina the engine. Maximum tri-fold size is 3' x 4'. Engine should contain no fuel tank or carburetor. Alternative ENERGY (A form of energy derived from a natural source, such as the sun, geothermal, wind, tides or waves). All exhibits in this division are limited in size to standard, trifold, display boards (36" X 48") and items may not extend beyond 12" from the back board. All displays must be selfstanding.

CLASS 11 Educational Display: Create an exhibit that addresses a focused topic related to power generated from a renewable energy source. The purpose of the exhibit is to inform and create awareness.

CLASS 12 Experiment: Display an experiment addressing a

problem or question related to power generated from a renewable energy source. Include hypothesis, background research, variables, a control, data, findings, conclusions and recommendations for future study.

Alternative ENERGY (A form of energy derived from a natural source, such as the sun, geothermal, wind, tides or waves)All exhibits in this division are limited in size to standard, tri-fold. display boards (36" X 48") and items may not extend beyond 12" from the back board. All displays must be self-standing. CLASS 13 EDUCATIONAL DISPLAY - Create an exhibit that addresses a focused topic related to power generated from a renewable energy source. The purpose of the exhibit is to inform and create awareness.

CLASS 14 EXPERIMENT - Display an experiment addressing a problem or question related to power generated from a renewable energy source. Include hypothesis, background research, variables, a control, data, findings, conclusions and recommendations for future study.

DIVISION YR Woodworking Exhibited in

4-H Community Building
Superintendent: Chuck Sievers

Assistant: Jesse Stockebrand
Premiums:

Blue \$4 Red \$3 White \$2 Special Rules:

- 1. Articles made at school are eligible.
- 2. No plan with article constitutes an automatic white ribbon
- 2. The plan from which the exhibit was constructed must be with the article. It may be a photocopy, the actual pattern, or a scale drawing. It must be complete and accurate to the extent that a duplicate article could be built using the plan as

a guide. In addition, include a list and cost of materials, plus the amount of time spent on constructing and finishing the article. This list should include all wood, hardware, finishing supplies, etc. Please note: a set of step-by-step instructions is not a plan.

4. Any glass that is part of the project must be secured.

CLASS 1 Woodworking Articles for Farm or Shop use.

CLASS 2 Household Furniture **CLASS 3** Lawn Furniture

CLASS 4 Other Woodwork Articles not included in above classes. (Example: bird feeders, bird houses)

CLASS 5 Piece Repaired and Refinished Furniture (Open for either woodworking or home improvement project.)

CLASS 6 Any project made from a kit.

DIVISION YS Entomology

Exhibited in Bressner Building Superintendent: Linda Wille Assistant: Josiah Stockebrand Premiums:

Blue \$2 Red \$1.50 White \$1 A complete list of rules and class descriptions can be found online: www.kansas4-h . o r g / e v e n t s -activities/fairs/kansas-state-fair/index.html or at the Extension office.

Introductory Phase

class 1 Collection: Minimum of 15 and maximum of 30 specimens, representing 6 orders. Introductory Phase collections are not eligible for State Fair.

Beginning Phase I CLASS 2 Collection: Display in one standard box a minimum of 50 and a maximum of 125 species representing at least 7 orders. Members can exhibit in this class a maximum of 3 years, or until they receive a purple ribbon at the Kansas State Fair, whichever comes first.

Beginning Phase II
CLASS 3 Collection: Display in

one standard box a minimum of 75 and a maximum of 150 species representing at least 9 orders. Members can exhibit in this class a maximum of 3 years, or until they receive a purple ribbon at the Kansas State Fair, whichever comes first.

Intermediate Phase

CLASS 4 Collection Display a minimum of 100 and a maximum of 300 species representing at least 10 orders. Two standard boxes can be used. Members should list on a piece of paper what was done to improve the collection during the current year. Family identification is required. Members can exhibit in this class a maximum of 3 years. A 4-H'er may move up if they receive a purple ribbon.

Advanced Phase

CLASS 5 Display a minimum of 150 and maximum of 450 specimens, representing 12 orders. Three standard boxes can be used. Family identification is required. Members may continue to exhibit in this class at the Kansas State Fair for an unrestricted number of years as long as they remain eligible for 4-H membership.

Special Rules for Notebook Classes

A complete list of rules can be found online: www.kansas4-h . o r g / e v e n t s -activities/fairs/kansas-state-fair/index.html or at the Extension office.

Introductory Entomology Notebook

CLASS 6 Display a minimum of 10 and a maximum of 30 insect species representing at least six different orders. A 4-H'er may exhibit in this class for a maximum of two years.

Beginning Entomology Notebook

CLASS 7 Display a minimum of 30 and maximum of 60 insect species representing at least seven different orders. A

4-H'er may exhibit in this class for a maximum of three years.

Intermediate Entomology Notebook

CLASS 8 Display a minimum of 60 and a maximum of 100 species representing at least nine orders. A identification is required. A 4-H'er may exhibit in this class for a maximum of three years.

Advanced Entomology Notebook

CLASS 9 Display a minimum of 100 and a maximum of 200 species representing at least 12 orders. In addition, family identification is required.

Special Rules for Educational Display

A complete list of rules can be found online: www.kansas4-h . o r g / e v e n t s -activities/fairs/kansas-state-fair/index.html or at the Extension office.

Beginning Educational Display

CLASS 10 A 4-H'er may enroll in this class if enrolled in Beginning I or II Collection/Notebook classes or if age 9 - 12

Intermediate Educational Display

CLASS 11 A 4-H'er may enroll in this class if enrolled in Intermediate Collection/ Notebook classes or if age 11 -14.

Advanced Educational Display

CLASS 12 A 4-H'er may enroll in this class if enrolled in Advanced Collection classes or if age 13 or older.

Monarch Butterfly

Educational Display Rules

Monarch butterflies were officially put on the Endangered Species List on July 21, 2022. Having the scientific name Danatus plexippus, this migratory butterfly is well known for its spectacular annual journey of up to 3,000 miles across the Americas. It is now threatened with extinction due to habitat

loss and climate change. 4-Hers can play a critical role in helping to bring habitat back for the Monarch Butterfly. They can help educate the public on ways to establish food sanctuaries for this butterfly species and help bring them back from the threat of extinction.

- 1. Exhibits should teach the public about the Monarch Butterfly and/or ways to protect and conserve it. The information could show nectar sources for adult butterflies and food sources for caterpillars, Monarch tagging activities, collection of native milkweed and then packaging it to give to others to plant, a group working together to plant a Monarch friendly garden, et cetera.
- 2. 4-Hers may create a poster, notebook, standard size tri-fold, diorama, slide show or other visual display that shows information on Monarch Butterflies
 3. If a slide show is created, it
- If a slide show is created, it should be presented on a zip drive along with a printed copy of the presentation.

Eligibility - A 4-H member enrolled in the Entomology Project may exhibit in the ENTOMOLOGY COLLECTION, ENTOMOLOGY NOTE-BOOK and/or EDUCATIONAL DISPLAY categories. 4-H members who have been previously exhibited in Notebooks or Educational displays, need to start with the Beginning Phase of Entomology Collections, not the Introductory phase.

CLASS 13 Beginning Monarch Butterfly Educational Display Class: for 4-H members enrolled in Beginning I or II Entomology.

CLASS 14 Intermediate Monarch Butterfly Educational Display Class: for 4-H members enrolled in Intermediate Entomology.

CLASS 15 Advanced Monarch
Butterfly Educational Display
Class: for 4-H members
enrolled in Advanced

Entomology.

DIVISION YT Geology

Exhibited in Bressner Building Superintendent: Linda Wille Assistant: Josiah Stockebrand Premiums:

Blue \$2 Red \$1.50 White \$1 **Special Rules:**

- 1. The standard size exhibit box should be 18"x24"x3 ½". All specimens are to be arranged across the narrow (18") dimension of the exhibit box, making the exhibit 18" across the top and 24" deep. If a box has a sliding plexiglass cover, it must be removed from the top.
- 2. Each exhibitor is required to identify each display wooden box by placing an identification label bearing name, county, and number of specimens in the upper left-hand corner of the plexiglass cover (inside use double-sided tape to adhere gummed labels) and by attaching a label with the same information on the lower right-hand corner of the box (outside).
- Geology specimens should be labeled with the number of specimens, date collected, specimen name or description, and locality (county) where collected.
- 4. Specimens should be mounted in the box by proper groups rocks, minerals, fossils.
- 5. All specimens must be collected from locations in Kansas.

CLASS 1 Display at least 15 different rocks, minerals, and fossils collected during the current 4-H year. One standard box.

CLASS 2 Display at least 30 rocks, minerals, and fossils, at least 5 each. 15 must be collected during the current 4-H year. Fossils must be identified to the Phylum level. One standard box.

CLASS 3 Display at least 45 rocks, minerals, and fossils, at least 5 of each. More than one

specimen of the same kind of rock or mineral or species of fossil may be exhibited if this duplication represents different geological formations. Specimen label must show this distinction. Exhibit limited to two standard boxes. Exhibit must include approximately 15 specimens of current year's work. Rocks must be identified by their proper name and type. Fossils must be identified to the Phylum level.

CLASS 4 Display at least 60 rocks, minerals, or fossils, at least 5 of each. More than one specimen of the same kind of rock or mineral or species of a fossil may be exhibited if this duplication represents different geological formations. Specimen label must show this. Exhibit limited to two standard boxes. Exhibit must include approximately 15 specimens of current year's work. Rocks must be identified by their proper name and type. Fossils must be identified to the Phylum Class and Genus levels if pos-

CLASS 5 Special exhibit relating to everyday living; or to a mineral test, a rock formation, geological history, species of a fossil, forms of one mineral, a variation of one kind of rock, archaeological artifacts, or Indian artifacts. Exhibit limited to 4 feet of table space.

DIVISION YU Shooting Sports Superintendent: TBD

Premiums:

Blue \$2 Red \$1.50 White \$1 The Shooting Sports project teaches gun safety, care and safety of shooting sports, equipment, hunting practices, and provides an opportunity for youth to test their skills. The fair classes are designed to provide an opportunity for youth to educate others about what they have learned through the project or to promote the benefits of participation.

Special Rules

1. An exhibitor may make only one entry in this division.

A complete list of rules can be found online: www.kansas4-h . o r g / e v e n t s - activities/fairs/kansas-state-fair/index.html or at the Extension office

CLASS 1 Educational Display: Must be directly related to the 4-H Shooting Sports Project. Standard tri-fold boards only, no larger than 3' x 4'.

CLASS 2 Promotional Posters: Must promote 4-H Shooting Sports. Posters will be displayed on the wall.

CLASS 3 Notebooks: Contents pertain to some phase, results, story, or information about 4-H Shooting Sports.

FAMILY AND CONSUMER SCIENCES

General Superintendent: Cassidy Lutz

> DIVISION YAA Food Preservation

Exhibited in Community Building Premiums:

Blue \$1.50 Red \$1 White 75¢ **Special Rules:**

- 1. All exhibits must be a product of the current club year.
- 2. Members must be enrolled in any level of Foods & Nutrition.
- 3. Recommended method of processing must be used. Processing methods that will be disqualified include open kettle canning, oven canning, sun canning, and electric multicookers food Pickles and sweet spreads must be finished by the water bath process; low acid products must be pressure processed. The label must include the canning method (water bath, weighted gauge or dial gauge pressure method). process time, and amount of pressure (psi) when pressure canning method is used.
- Exhibits must be sealed in non-decorated, clean clear (not tinted) standard canning jars with matching brand (use Ball

lids on Ball jars, or Kerr lids on Kerr jars, etc.) two piece lids. Jars must be sealed when entered. Jelly must be in ½ pint or pint jar. All other products must be in pint or quart jars. 5. Each jar exhibited must be labeled with uniform label placed one inch from the base of the jar. Label must not cover the brand name of the jar.

6. Recipes and processing methods from the sources below are recommended. Recipes must be from current, tested resources listed below AND MUST BE ADJUSTED FOR ALTITUDE based on your processing location. Local altitudes are: Yates Center - 1132, Toronto - 951, Piqua - 1027, Neosho Falls - 974. Tested recipe sources include:

"K-State Research and extension Food Preservation publications

"Other University Extension Food Preservation publications "USDA Complete Guide to Home Canning, @2015

"So Easy to Preserve, 6th edition, The University of Georgia Cooperative Extension Service "Ball® Blue Book Guide to Preserving, Edition 37

"Ball® Complete Book of Home Preserving, @2015 and @2020 "Canning mixes (i.e. Mrs. Wages, Ball - if using, indicate the date the mix was purchased.

"Pectin manufacturers (i.e. SureJell, Ball®)

"KSRE Rapid Response Center Preservation Recipes (www.rrc.k-state.edu/preservation/recipes.html)

"National Center for Home Food Preservation (www.nchfp.uga.edu)

"Ball® and Kerr (www.freshpreserving.com)

CLASS 1 One jar Sweet Spreads (Fruit and/or Vegetables), Syrups.

CLASS 2 One jar Fruits, Juices, Fruit mixtures (Salsa, Pie Filling, etc.).

CLASS 3 One jar Low Acid Vegetables (green beans, corn, etc. or vegetable mixtures).

CLASS 4 One jar Pickles (Fruit or Vegetable), Fermented Foods, Relishes or Chutney.
CLASS 5 One jar Tomato/Tomato Products (Tomato Juice and Tomato Salsas).

CLASS 6 One jar of meat.

CLASS 7 Dried foods. One kind of dried food product exhibited in a small canning jar. If dried food product is not in a canning jar, it will be lowered one ribbon rating. Suggested amount: 1/3 - 1/2 cup, or three or four pieces per exhibit. All meat jerky must be cooked to an internal temperature of 160 degrees F before or after drying. Dried products must include the recipe and preparation steps.

DIVISION YBB Foods & Nutrition Exhibited in

Community Building
Superintendents: Stephanie
Wendland, Angela Gaulding,
Jeanie Shaffer
Assistants: Gavin Stockebrand,
Jack King, Averi Gaulding
Food Sale Assistants: Laura
Sterling, Cooper O'Brien,
Clayton Culver

Premiums:
Blue \$1.50 Red \$1 White 75¢
Special Rules:

- 1. Members are limited to six entries. Member must exhibit in their current age level. Recipes are required for all food product exhibits and state fair exhibits or it will be lowered one ribbon placing.
- Entire product must be entered and uncut. Exhibit 3 cookies, 3 muffins, etc.
- 3. Attach gummed label to bottom of plate or cardboard. (Labels are available from the Extension Office.) Foods will not be judged if label is not on bottom of plate and entry tag on bag.
- 4. For this division, quick breads do NOT contain yeast.

- 5. 4-H'ers are encouraged to use whole grain flours, fruits, nuts. etc.
- 6. Remove baked products from pans and place on paper plates or cardboard. Remove all wrappers and liners from items to be exhibited before judging.
- 7. Exhibits should be in foodgrade plastic bags (available from the Extension Office).
- 8. Carefully secure the entry form to the outside of the wrapped exhibit. Do not wrap in plastic.
- 9. For food safety purposes, any entries with frostings and fillings must calculate the amount of sugar in the frosting/filling recipe only. Calculation must be attached to entry, or the placing will be lowered one ribbon when judged. Frosting and fillings need to contain more than 65% sugar for safety. Examples on how to calculate this percentage are included in the publication https:/bookstore.ksre.edu/pubs /MF3544.pdf.
- 10. All unfrosted cakes should be exhibited in an upright position with crust showing, except for those cakes made with special designs such as Bundt cakes. They should have the top crust side down.
- 11. For food safety purposes any food with custard and cream cheese type fillings and frostings, raw eggs, flavored oils. "canned" bread or cakes in a jar, cut fresh fruit or any food requiring refrigeration (ex. Bacon) or unbaked exhibit with raw flour (ex. No bake cookies) are considered perishable. Perishable foods can iudged, but will not be exhibited or sold through the 4-H food sale, and are not eligible for the State Fair.
- 12. Loaves must be whole and uncut. Cookies and rolls must be the same shape and same recipe.

13. Educational exhibits - if a poster, it must not be larger than 22"x28". May be notebooks or other displays. Total space required for display must be no more than 12" high by 12" deep and 18" long. Name and county must be clearly marked on educational displays. Educational exhibit. notebook, or display should show or describe something learned, a project activity done. a food -nutrition community service program, etc. Should relate to things done in the project. Care should be taken to select durable materials that will withstand state fair condi-

14. Recipe collections are not eligible for state fair exhibit.

15. Food Gift Package and/or Specialty Food Product: No alcoholic beverages will be accepted. A food gift package must contain at least three different food items, prepared by the 4-H'er, in a suitable container no larger than 18"x18"x18". Prepared food items must have recipes attached with entry. Additional homemade food items beyond the three minimum, or purchased items may also be included in the gift basket. On the back of the entry card, answer these questions: a) What is the intended use, b) What food safety precautions were taken during and after preparation? This entry is not an educational exhibit. Home canned foods must follow Food Preservation rules. Canning iars should not be used for baking per manufacturer's instructions. They could break during baking.

- 16. A decorated food item must be a food item, not a decorated box
- 17. Dried foods are to be exhibited in the Food Preservation Division.
- 18. Bread machine breads are permissible if indicated on the recipe.

19. All food items considered to be non-perishable will be sold at the 4-H Food Sale, excluding food gift packages and canned products.

20. Commercial mixes, as part of a recipe, will be allowed in Level I only.

Junior: (Ages 7 - 9)
CLASS 1 Non-perishable food
product

CLASS 2 Perishable food product

CLASS 3 Educational Exhibit CLASS 4 Recipe Collection (NOT eligible for State Fair.)

CLASS 5 Gift Package CLASS 6 Decorated Food Item

Intermediate: (Ages 10 -13)
CLASS 7 Non-perishable food

product
CLASS 8 Perishable food
product

CLASS 9 Educational Exhibit
CLASS 10 Recipe Collection
(NOT eligible for State Fair.)

CLASS 11 Gift Package CLASS 12 Decorated Food Item

Senior: (Ages 14 and older)
CLASS 13 Non-perishable
food product

CLASS 14 Perishable food product

CLASS 15 Educational Exhibit CLASS 16 Recipe Collection (NOT eligible for State Fair.) CLASS 17 Gift Package

CLASS 18 Decorated Food Item

4-H'ers in any level may enter

CLASS 25 Bread Sculpture (NOT eligible for State Fair.)
CLASS 26 Novelty. (NOT eligible for State Fair.)

CLASS 27 A baked food made from a recipe which you have changed to improve the nutritional value. Include both recipes, before and after the changes. (This is NOT eligible for State Fair.)

CLASS 28 Food flop. This class is for conference evaluation only. No premium will be given in this class. Will be considered perishable.

DIVISION YCC Clothing Construction

Exhibited in
Community Building
Superintendents: Toni O'Hare,
Cindy Raaf, Sandy Eggers
Assistants: Emery Yoho

Premiums: Blue \$2.50 Red \$2 White \$1.25

Special Rules:

- Exhibitors may enter up to two outfits (constructed or made-over) and one educational exhibit and one sewing box.

 All the statements to the transfer of the sewing box.

 All the statements are the statements and the statements are the statements.
- 2. All work must be the product of the current 4-H year.
- Garments shall be carefully laundered or cleaned before exhibited.
- 4. Place on hanger with hook toward right shoulder of garment. Attach skirts and shorts to hanger with large safety pins. 5. Labels: (a) Typewrite or print on a 3x 2½ -inch piece of cloth: Class County Name Address. (b) Sew label on inside of garment (back of neck, center back of waist band or left end of apron band).
- (c) Label each piece.
- 6. Entries receiving a purple ribbon are eligible to be entered at the state fair, but an individual may enter one constructed item, article, or garment, and one educational exhibit, and must be 9 by January 1of the current year.
- 7. A garment can be a skirt, a vest, a blouse, a shirt, a pair of slacks or shorts, a dress, a coat, a jumper, a jumpsuit, etc. 8. Exhibitors must have a completed project record sheet with each outfit when judged and with the exhibit at the fair or the entry will be lowered one ribbon placing.
- 9. Educational exhibits may be a poster, notebook or other display. If a poster is used, it cannot be larger than 22"x28". Other displays may be no more than 12"x12" deep and 18" tall. No card table exhibits allowed. 10. Separate entries need to be made for Style Revue.

Constructed garments must be entered in Clothing Construction if they are entered in Style Revue.

Junior: (Ages 7 - 9)
CLASS 1 A constructed article.

item or garment CLASS 2 A made-over con-

structed article, item or garment CLASS 3 Educational exhibit CLASS 4 Sewing box

Intermediate: (Ages 10 - 13) CLASS 6 A constructed article, item or garment

CLASS 7 A made-over constructed article, item or garment CLASS 8 Educational exhibit CLASS 9 Sewing box

Senior: (Ages 14 and older) CLASS 10 A constructed article, item or garment

CLASS 11 A made-over constructed article, item or garment CLASS 12 Educational exhibit CLASS 13 Sewing box

DIVISION YEE Style Revue

Superintendents: Sandy Eggers, Toni O'Hare, Cindy Raaf Premiums: Blue \$2.50 Red \$2 White \$1.25

Purpose: To encourage 4-H members to acquire skill and knowledge in dressing appropriately, healthfully, and economically; to develop self confidence in their appearance and the habits of good grooming.

Special Rules:

- 1. Judging will be held at 8:30 a.m., July 13. The Public Style Revue will be held Saturday, July 15 at 6:45 p.m. at Town Hall.
- 2. Style Revue is a showcase of clothing construction and buy-manship projects; however, is a separate entry in the Fair Entry system.
- 2. Three outfits may be modeled for judging.
- 3. At Public Style Revue, each participant is allowed to model two garments from Buymanship and/or Construction.
- 4. Garments judged must be

exhibited at the fair.

- 5. Top winners will be selected or called back in each age division. The Grand and Reserve Champion winners will then be selected from those called back. 4-H'ers who choose not to participate in the Public Style Revue will not be considered for call backs when judged. 4-H'ers must be 14 before January 1 to participate in the State Fair Fashion Revue.
- Fair premium money will be paid only to those participating in both the judging and the Public Style Revue.
- 7. Exhibitors must have a completed project record sheet with each outfit when judged and with the exhibit at the fair or the entry will be lowered one ribbon placing.
- 8. In Construction Style Revue the majority of the outfit must be constructed by a 4-H'er enrolled in the clothing construction project. Everything which is commonly considered an outer garment must be constructed by the 4-H'er (vest, jacket, skirt, pants, coat, etc.). A sweater, blouse or shirt that is worn underneath another constructed garment can be purchased or made. Only outfits constructed and modeled by the 4-H'er enrolled in the clothing construction project will be eligible for Grand and Reserve Champion placings.

CONSTRUCTION

CLASS 1 Junior ages 7 - 9 CLASS 2 Intermediate ages 10 - 13

CLASS 3 Senior ages 14 - 19
BUYMANSHIP - GIRLS

CLASS 4 Junior ages 7 - 9 CLASS 5 Intermediate ages 10

CLASS 6 Senior ages 14 - 19 BUYMANSHIP - BOYS

CLASS 7 Junior ages 7 - 9 CLASS 8 Intermediate ages 10 - 13

CLASS 9 Senior ages 14 - 19 DIVISION YFF Home Environment Exhibited in Bressner Building Premiums:

Blue \$2 Red \$1.50 White \$1 **Special Rule:**

1. Open only to members enrolled in Home Environment project.

CLASS 1 Single exhibit: An article made by the 4-H'er for the home. Include explanation of how it was made, cost, pictures, pattern, etc. Describe how it fits into the color and design scheme of the room. Explanation will be considered in total score.

CLASS 2 Design Board:
Boards must be on foam core
or a standard tri-fold display.
Include: color scheme, wall
treatment, floor treatment, samples, etc. and/or floor plan for a
room. Must include attached
summary.

CLASS 3 Notebook: Poster or notebook may include swatches, colors, stories, photographs, and project records which detail what was accomplished this year with a given indication of long-term plans.

DIVISION YGG Records of 4-H Officers & Projects

Exhibited in Bressner Building Superintendent: Linda Wille Assistant: Josiah Stockebrand Premiums:

Blue \$2 Red \$1.50 White \$1 **Special Rules:**

- 1. 4-H'er must be an officer to exhibit their officer's book.
- 2. 4-H'ers must be enrolled in this project.
- 3. Type of exhibit in this division is open to notebooks, posters, picture story, display boards, etc. Maximum exhibit size is 2'x3'. (Notebooks may be a journal showing habitat development, bird watching tips, information on endangered species or any in-depth study in the wildlife area. The display might include different fliers the exhibitor has, or different fish found in the exhibitor's county, tec.)

4. Wildlife is eligible for State Fair. Exhibit must be directly related to the Wildlife project. Care should be taken to select durable materials that will withstand State Fair conditions

CLASS 1 Secretary's Book

CLASS 2 Reporter's Book **CLASS 3** Historian's Book

CLASS 4 Bicvcle

CLASS 5 Family Studies

CLASS 6 Citizenship

CLASS 7 Health and Wellness

CLASS 8 Horseless Horse

CLASS 9 Leadership

CLASS 10 Pets

CLASS 11 Communications

CLASS 12 Recreation

CLASS 13 Self-Determined

CLASS 14 Shooting Sports CLASS 15 Wildlife Notebook. Contents pertain to some phase, results, story, or information about the Wildlife proj-

CLASS 16 Wildlife Educational Poster: Must be related to something learned in the Wildlife project.

CLASS 17 Wildlife Educational Display: Must be directly related to the Wildlife Project. Exhibitors must comply with State and Federal laws. It is illegal to possess threatened or endangered wildlife, or the feathers, nests, or eggs of nongame birds. Game birds and game animals taken legally during an open season may be used. The use of live wild animals in educational exhibits is prohibited.

CLASS 18 **Environmental** Science

CLASS 19 Exploring 4-H **CLASS 21** Other project **DIVISION YHH**

Reading

Exhibited in Bressner Building Superintendent: Linda Wille

Premiums: Blue \$2 Red \$1.50 White \$1

CLASS 1 Posters

CLASS 2 Book Report (in ink)

CLASS 3 Diorama **CLASS 4** Other

DIVISION YII

Visual Arts

Exhibited in Bressner Building Superintendent: Shiela Proper, Lynda Taylor Assistant: Courtney Spoon. Hannah Sterling

Premiums:

Blue \$1.50 Red \$1 White 75¢ Special Rules:

- 1. Contestants must be 4-H members enrolled in the Visual Arts or Fiber Arts
- 2. Contestants may enter a maximum of ten entries in any combination of classes
- 3 State Fair entries from the Visual Arts classes will be determined by the county exhibit quota announced by the State Fair committee. State Fair Blue awards given in the Fiber Arts classes will be eligible for State Fair competition.
- 4. Exhibits of items that are normally used as a pair or set must be a complete pair or set for the exhibit
- 5. All exhibits which need to be hung must have the appropriate hanger, rod, wire, or sawtooth hanger attached in order to be properly displayed. All others will be rejected.
- 6. No plants or plant materials needing watering can be entered as an art display or
- All entries must be checked. in prior to the deadline on LATE Sunday evenina. ENTRIES WILL NOT BE ACCEPTED.

Junior: (Age 7-9)

CLASS 1 Fine Arts

CLASS 2 Clay and Ceramics

CLASS 3 Leather and Jewelry CLASS 4 Three-Dimensional

CLASS 5 General Crafts

Intermediate: (Age 10-13)

CLASS 10 Fine Arts **CLASS 11** Clay and Ceramics

CLASS 12 Leather and Jewelry

CLASS 13 Three- Dimensional **CLASS 14** General Crafts

Senior: (Age 14-18)

CLASS 20 Fine Arts

CLASS 21 Clay and Ceramics **CLASS 22** Leather and Jewelry **CLASS 23** Three-Dimensional **CLASS 24** General Crafts

Fiber Arts

CLASS 30 Fiber Art. anv article (crochet, ethnic arts, knitting, macramé, needle arts, patchwork, quilting, rug making, spinning, weaving)

CLASS 31 Fiber Arts notebook

DIVISION YJJ Photography

Superintendent: Carol Stuber Assistant: Molly Proper. Jeremiah Jones Premiums:

Blue \$1.50 Red \$1 White 75¢ Special Rules:

- 1. Black and white, and color photographs may be exhibited.
- 2. Each Exhibitor will be limited to four photos.
- 3. Photographs entered must be the result of the current year's project work by the 4-H member.
- 4. Photos are to be mounted across the narrow (11") dimension of an 11"x12.5" sheet of white or cream studio mount.
- 5. All photos must be no larger than 8"x10" and no smaller than 7"x9" after trimming.
- 6. Photos must be mounted with the top edge of the print 1" below the top of the mount. The sides of the print must be equal distance from the two sides of the mount
- 7. A permanent mount must be made by using photographic adhesive mounting. Remove white border before mounting. Mounting boards may be obtained at the County Extension Office. For state fair exhibits, use "3-M Spray #77 Adhesive" or "3-M Spra-Ment" only. Photos with white border remaining will be lowered one ribbon placing.
- 8. To protect exhibit from dust and moisture, place in photo bag from the Extension office.
- 9. No lettering or automatic camera dating permitted on the front of the mount or on the photo. No underlays or borders are to be used. No contact

prints on front of mount.

10. The exhibitor's name, address, and photo class should be written on the back of the mount.

11. All black and white prints will be judged together in each class. All color prints will be judged together in each class.

12. Improperly mounted photos will be awarded a ribbon one placing lower than the placing determined by the judge.

13. Monochromatic prints, including sepia prints are considered color photos and must be entered in the appropriate color photo class..

14. Photos showing a theme 'Wildlife in Woodson County' entered in Open Class or 4-H photography divisions will be eligible for 3 overall cash awards sponsored by the Woodson County Chamber of Commerce. The Chamber of Commerce requests access to use winning photos.

15. Photos with live subject(s)

on railroad right of way or taken from railroad right of way property will be disqualified and not iudged.

CLASS 1 Color photos taken by a 4-H member with 3 years or less in the project.

CLASS 2 Color photos taken by a 4-H member with 4-7 years in the project.

CLASS 3 Color photos taken by a 4-H member with 8 or more years in the project.

CLASS 4 Black and white photos taken by a 4-H member with 3 years or less in the project (Black and white prints, only.)
CLASS 5 Black and white photos taken by a 4-H member with

4-7 years in the project.

CLASS 6 Black and white photos taken by a 4-H member with 8 or more years in the project.

CLASS 7 My Favorite 4-H Photography. "Display Only" class for 4-H members with ten or more years in project. A complete list of rules can be

h . o r g / e v e n t s activities/fairs/kansas-statefair/index.html or at the Extension office.

CLASS 8 Growth Portfolio: A member is eligible for this class beginning with the third year of enrollment in the 4-H photography project. A complete list of rules can be found online: www.kansas4-h.org/events-activities/fairs/kansas-state-fair/index.html or at the Extension office.

CLASS 9 Career Portfolio: A member must have been enrolled in Photography for 5 or more years OR member must be age 15-19 and been enrolled in photography for at least 2 years. A complete list of rules can be found online: www.kansas4-h.org/events-activities/fairs/kansas-state-fair/index.html or at the Extension office.

2023 Woodson County Fair Association and Elected Directors

found online: www.kansas4-

Fair Committees

Parade: YCHS KAYS, YC FFA • Commercial Booths: Extension Office Grievance Committee: John Weseloh, Steve Morrison, Teena McNett, John Pringle Ground Committee: Pat Collins, Steve Morrison, Troy Birk, John Weseloh Sale Committee: Garrett Eggers, Mark Grisier, Pat Collins, Troy Birk, Brenda Holloway Ringmen: Steve Morrison, John Pringle, Pat Collins, Nick Barney, Michael Morrison

Fair Board

President: John Weseloh • Vice President: John Pringle
Yates Center City: Casey Diver • Toronto Township: Eli Shaffer
Treasurer: Teena McNett • Secretary: Crystal Moore
At Large: Troy Birk, Mike Morrison, Steve Morrison
Neosho Falls at Large: Brenda Holloway • Center Township: Mark Grisier;
Perry Township: Garrett Eggers • Neosho Falls: Pat Collins

Piqua Precinct: Philip Collins • North Township: Nick Barney Liberty Township: Tasha Steele • Saddle Club Rep: Becky Grisier

Fair Parade

Saturday, July 15 on Yates Center Town Square Thanks to Yates Center High School KAYS Club and Yates Center FFA for their assistance with the parade!

Best Organizational Float	
Best Business Float	
4-H Float	.\$12, \$10, and \$5 to all other clubs entering
Man Rider, Western Dress	
Woman Rider, Western Dress	
Boy Rider, Western	
Girl Rider, Western	
Horse-drawn Vehicle	
Antique Car	\$10, \$5
Antique Tractor or Farm Equipment	
Best Comic Stunt	
Best Decorated Bicycle (Girls) Under 8	
Over 8	
Best Decorated Bicycle (Boys) Under 8	
Over 8	
Children's Pets and Ponies Under 8	
Over 8	
Hay Bale Decorating Contest	

Our Thanks to Last Year's 4-H Sale Supporters!

VOLUME BUYERS:

Mike and Brenda Holloway
Sievers Napa
Citizens State Bank
Our Market Humboldt
Soil Max
Fort Scott Livestock
Home Savings Bank
Superior Building Supply
LeRoy Coop
Hy's Filling Station
Superior Livestock

PSI Insurance Iola
Jack'd Wellness/KJ Electric
Robert Tastove
Dave and Debbie Trahan
Kansas Farm Bureau
Vaughn-Roth Realty
Twin Motors Ford
KCA
Jim and Sue Vernon
KLA
Vision Quest

BUYERS:

KLA Cattlewomen Wagner Concrete 3-In-1 Boosters Andy and Kari King Woodson County Farm Bureau Adams Farms Lair Farms Woodson County Prime Meats Nick and Steve Barney Landmark Bank Yates Center Flevator Beckman Motors Morrison Construction Corky Yoho Bluestem Farm & Ranch Morrison Farms C-Bar-C

Old Farm/Salty Heifer

"ADD-ON" BUYERS Collins Farms Piqua Coop Henry and Sandi Eggers Kevin and Nancy Eagle Piqua State Bank JJ Edwards Eastern Star Prairieland Farms Four Rivers Electric Cooperative Edwards Ranch Prairieland Partners Our Market - Humboldt Eureka Livestock Proper Farms Dr. Darrell Monfort, DVM Farm Bureau Financial

Patterson Farms Feedlot - Iola Ron German Oil Pringle Ranch Gilead Lodge Sandstone Farms Superior Livestock The Glass House SEK Coop TP Investments GN Bank - Yates Center Shepard Farms Woodson County Sheep Auction H/H Roofing Sigg Motors Yates Center Elevator

Pumpin' Petes


We offer a wide range of high-quality products for all your home improvement needs!



102 E. Main. **Toronto** 620-637-2985




lampeheritagefarmllc.com 1526 Violet Rd., Piqua 620-363-1000










We Proudly Support The Woodson County Fair!



Your Hometown Newspaper & So Much More...

Custom Printing • Business Cards

Color Copies • Rubber Stamps

Color Photos • **Passport Photos**

Business Stationary • Notary Services Give us a call and let us know

what we can do for you!

Serving Woodson County for over 145 years!



113 S. Main, P.O. Box 285, Yates Center 620-625-2181 • ycn@sekansas.com